2019 Issue 31

From August 12 to August 16

Authors

CCXI Overseas Business Department

Mia Zhu 010-66428877-570

llzhu@ccxi.com.cn

Lina Wang 010-66428877-451

jlwang@ccxi.com.cn

CCXAP

Jacky Lau 852-28607125

jacky lau@ccxap.com

Na Yu 852-28607123

na_yu@ccxap.com

Other

Rong Tian 852-28607119

rong tian@ccxap.com

Date: August 21, 2019

CCXI & CCXAP

Cross-border Bonds Weekly Report

US delays tariffs on some Chinese imports, yield spread between 2-year and 10-year US Treasury inverted

Headline: US delays tariffs on some Chinese imports to prevent impact on holiday sales

On August 13, the United States Trade Representative's Office announced to postpone the tariffs to December 15 on some Chinese imports, including television, video game consoles, certain toys, computer monitors, and certain footwear and clothing. President Trump stated the postponement aimed to blunt tariffs' impact on holiday sales. This is the first time the president admits that the tariffs could had an impact on US consumers.

Exchange Rate: The RMB exchange rate continued to fluctuate

The RMB exchange rate continued to fluctuate during the week. As of August 16, the intermediate price of the RMB exchange rate closed at 7.0312, up 176bp from last Friday. The fluctuation of the RMB exchange rate has intensified in the short term after breaking the psychological threshold of 7.

Interest Rate: China Government Bonds yields fluctuate slightly, yield spread between 2-year and 10-year US Treasury inverted

The yields of China Government Bonds fluctuated slightly under the circumstance of trade policy uncertainties. The risk-aversion sentiment dragged down US Treasury yields, while the spread between 2-year and 10-year US Treasury inverted on Wednesday, implying a potential recession of US economy. As of August 16, the yield spread between China and US 10-year note was 146.8bp, rising by 19.1bp from last Friday and widening by 91.5bp from the beginning of the year.

Chinese Offshore Bond Market

Primary Market: New issuance cooled down, financial institutions were the key issuers

From August 12 to August 16, there were 7 new issues with a total issued volume of USD 1.7 billion, of which financial institutions were the key issuers.

Secondary Market: Returns on investment grade bonds continued to rise, while return on high yield bonds fell significantly

As of August 16, the YTD return on Chinese USD corporate bond index increased by 27bp over last week to 8.09%, of which investment grade bond index was 8.06%, increasing by 76 bp over last week, while high-yield bond index was 8.54%, dropping by 74 bp over the same period.

Panda Bond Market: Daimler issued two new PPN through Bond Connect

On August 12, Daimler successfully issued 2019 Daimler AG Private Placement Note (Series 1 & 2) through Bond Connect in China's Interbank Market, raising a total of RMB 5 billion. Established in 1926, Daimler is the largest manufacturer of commercial vehicles, the second largest luxury car manufacturer and the second largest truck manufacturer in the world.

Headline: US delays tariffs on some Chinese imports to prevent impact on holiday sales

On August 13, senior Chinese trade officials had a "serious negotiation" with the US about the 10% tariffs on Chinese imports, effective September 1, in a telephone discussion. They have agreed to talk again in two weeks.

The United States Trade Representative's Office announced to postpone the tariffs to December 15 on some Chinese imports, including television, video game consoles, certain toys, computer monitors, and certain footwear and clothing. The delay covered more than half (around USD 160 billion) of the USD 300 billion target list. The delay shows that the tariffs is damaging US economy. President Trump stated the postponement aimed to blunt tariffs' impact on holiday sales. This is the first time the president admits that the tariffs could had an impact on US consumers.

On August 15, the Chinese government claimed that the tariffs imposed by the US were against the consensuses reached at Argentina summit and Osaka summit, and China had no choice but to take necessary measures to retaliate. On August 16, President Trump announced to remove 44 categories of Chinese imports from the target list, including household furniture, baby items, internet modems and routers and chemical compounds used in the manufacture of plastics.

Exchange Rate: The RMB exchange rate continued to fluctuate

The RMB exchange rate continued to fluctuate during the week. As of August 16, the intermediate price of the RMB exchange rate closed at 7.0312, up 176bp from last Friday. Onshore and offshore RMB exchange rate closed at 7.0446 and 7.0441, respectively, of which the offshore RMB exchange rate declined substantially. The fluctuation of the RMB exchange rate has intensified in the short term after breaking the psychological threshold of 7. The PBOC states the RMB exchange rate is buoyed by the country's sound fundamentals. In the long term, the RMB exchange rate will stay basically stable at a reasonable and balanced level.

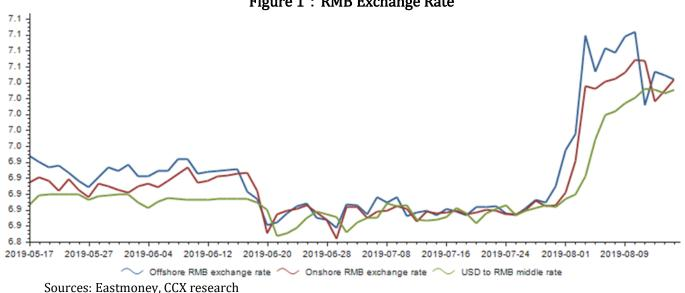


Figure 1: RMB Exchange Rate

Interest Rate: China Government Bonds yields fluctuate slightly, yield spread between 2-year and 10-year US Treasury inverted

During the week, the yields of China Government Bonds fluctuated slightly under the circumstance of trade policy uncertainties and short-term disturbances in the market. As of August 16, the maturity yields of 1-year, 3-year, 5-year and 10-year Government Bonds increased slightly from last Friday, closing at 2.5949%, 2.7818%, 2.9369% and 3.0217%, respectively; 7-year Government Bonds declined from last Friday, closing at 3.0548.

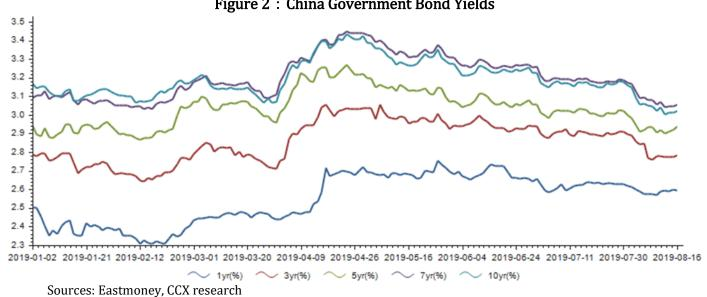


Figure 2: China Government Bond Yields

The US government announced to postpone tariffs on some Chinese imports on Tuesday. However, investors were still worried about slowdown of the global economy, dragging down US Treasury yields amid risk-aversion. The spread between 2-year and 10-year US Treasury inverted on Wednesday, implying a potential recession of US economy. As of August 16, the yields on 2-year, 5-year, 10-year and 30-year Treasury note traded at 1.48%, 1.42%, 1.55% and 2.01%, decreasing by 15bp, 15bp, 19bp and 22bp over last Friday, respectively. The US Treasury yield curve has flattened. The spread between the 2-year and 10-year Treasury bonds narrowed by 4bp to 7bp from last Friday, and the spread between the 5-year and 30year Treasury bonds narrowed by 10bp to 59bp from last Friday. As of August 16, the yield spread between China and US 10-year note was 146.8bp, rising by 19.1bp from last Friday and widening by 91.5bp from the beginning of the year.

120 3.5% 3.0% 120 3.0% 2.5% 100 2.0% 80 2.0% 60 1.5% 40 1.0% 0.5% 20 0.5% 0.0% 2019/02/12 2019/02/21 2019/03/14 2019/03/13 2019/03/12 2019/04/21 2019/05/02 2019/05/02 2019/05/13 2019/05/12 2019/05/12 2019/05/12 2019/05/12 2019/05/12 2019/05/12 Spread between 2 Yr and 10 Yr bond (RHS) Spread between 5 Yr and 30 Yr bond (RHS 2 Yr (LHS) 5 Yr (LHS) -30 Yr (LHS) - 10 Yr (LHS)

Figure 3: US Treasury Yields and Yields Spread

Sources: The Federal Reserve, CCX research

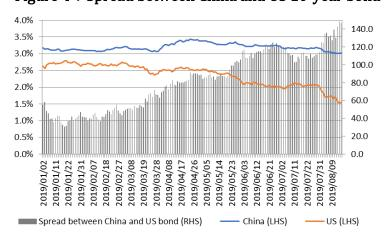


Figure 4: Spread between China and US 10-year bond

Sources: Bloomberg, ChinaBond.com.cn, CCX research

The credit spread of Barclays Asia USD investment bond was relatively stable, while spread of high-yield bond widened. As of August 16, investment-grade bond spreads slightly increased by 0.4bp to 137bp from last week, and high-yield spreads increased by 44.5bp to 573bp from last week.



Figure 5: Credit spread of investment grade bond and high-yield bond index

Sources: Bloomberg, CCX research

Chinese Offshore Bond Market

Primary Market: New issuance cooled down, financial institutions were the key issuers

From August 12 to August 16, there were 7 new issues with a total issued volume of USD 1.7 billion, of which financial institutions were the key issuers.

Table 1: New issuance of Chinese offshore bonds (20190812-20190816)

Pricing date	Obligor	Currency	Amount (million)	Coupon (%)	Maturity	Tenor	Industry	Issuer Rating	Issue Rating
2019/8/13 0	Prient Securities Co Ltd/China	EUR	200	0.625	2022/8/20	3	Financials	Baa3/-/-	Baa3/-/-
2019/8/13 0	Prient Securities Co Ltd/China	USD	300	6ML+125	2022/8/20	3	Financials	Baa3/-/-	Baa3/-/-
2019/8/15 G	Guotai Junan International Holdings Ltd	USD	15	2.4	2019/11/20	92D	Financials	Baa2/BBB+/-	-/-/-
2019/8/15 Ji	iangxia Wuhan Agricultural Group Co Ltd	USD	68	4.3	2022/7/21	2.9	Financials	-/-/-	-/-/-
7.019/8/15	Qingdao Jimo District Urban Development nvestment Co Ltd	USD	300	4.9	2022/8/22	3	Chengtou	-/-/-	-/-/-
2019/8/15 S	handong Guohui Investment Co Ltd	USD	300	4.37	2022/8/22	3	Financials	Baa2/-/BBB+	-/-/BBB+
2019/8/16 F	ujian Zhanglong Group Co Ltd	USD	500	5.875	2022/8/26	3	Chengtou	-/-/BB+	-/-/BB+e

Sources: Bloomberg, CCX research

From August 14, Zhenro Properties Group Ltd announced tap bond offering.

Table 2: Tap bond offering (20190812-20190816)

Pricing date	Obligor	Currency	Amount (million)	Coupon (%)	Maturity	Tenor	Industry	Issuer Rating	Issue Rating
2019/8/14 Zhenro Pr	operties Group Ltd	USD (310 (reoffered 110)	9.15	2022/3/8	3	Real Estate	B1/B/B	B2/B-/-

Sources: Bloomberg, CCX research

Secondary Market: Returns on investment grade bonds continued to rise, while return on high yield bonds fell significantly

As of August 16, the YTD return on Chinese USD corporate bond index increased by 27bp over last week to 8.09%, of which investment grade bond index was 8.06%, increasing by 76 bp over last week, while high-yield bond index was 8.54%, dropping by 74 bp over the same period.

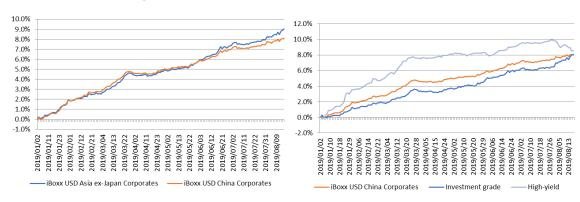


Figure 6: YTD return on Chinese USD bond index

Sources: Bloomberg, CCX research

For the credit rating changes of cross-border bond market, Fitch upgraded the credit rating of Industrial Bank Co Ltd, and removed Yancheng Oriental Investment & Development Group Co Ltd from rating watch negative, on August 16.

Table 3: Credit rating changes of cross-border bond market (20190812-20190816)

			Latest Rat	ing		Last Ratir	Last Rating		
Entity	Sector	Entity Rating	Outlook	Date	Entity Rating	Outlook	utlook Date		Reason of Change
International									
Rating:									
Industrial Bank Co	Bank	BBB-	STABLE	2019/8/16	BB+	STABLE	2018/8/23	Fitch	Increased systemic
Ltd	Dalik	ррр-	SIADLE	2019/0/10	ъв⊤	STABLE	2010/0/23	FICH	importance
Yancheng Oriental						Rating			Ctuana in contino by the
Investment &	Chanatan	BB-	CTADLE	2010/0/16	DD	Watch	2010 /4 /10	Fitch	Strong incentive by the
Development Group	Chengtou	BB-	STABLE	2019/8/16	BB-		2019/4/10	FILCH	sponsor to provide
Co Ltd						Negative			extraordinary support

Sources: Bloomberg, Wind, CCX research

Panda Bond Market: Daimler issued two new PPN through Bond Connect

As of August 16, there were 15 issuers that issued 24 Panda Bonds in 2019, with a total issuance amount of RMB 37.54 billion, and an average coupon of 3.74%. These bonds were mostly issued in the Interbank Market, with the tenor of 3 years.

On August 12, Daimler AG ("Daimler") successfully issued 2019 Daimler AG Private Placement Note (Series 1 & 2) through Bond Connect in China's Interbank Market. Respectively, tenor of the two bonds are 3 years and 2 years, and coupon rates at 3.84% and 3.53%, raising a total capital of RMB 5 billion. Incorporated in 1926, Daimler, formerly known as Daimler-Benz AG, merged with Chrysler Corporation in 1998 and was renamed Daimler AG in 2007. Daimler, headquartered in Stuttgart, Germany, is the largest manufacturer of commercial vehicles, the second largest luxury car manufacturer and the second largest truck manufacturer in the world. The company's four business units include Mercedes-Benz, Mercedes-Benz Light Commercial Vehicles, Daimler Trucks and Daimler Financial Services.

Table 4: New issuance of Panda Bond in 2019 (20190101-20190816)

Table 4: New issuance of Panda Bond in 2019 (20190101-20190816)											
Issuer	Amount (RMB billion)	Coupon (%)	Issue date	Maturity	Tenor	Bond Type	Issue Market	Local Rating Agency			
Daimler AG	30	3.84	2019/8/12	2022/8/12	3	PPN	China Interbank Market	China Bond Rating			
Daimler AG	20	3.53	2019/8/12	2021/8/12	2	PPN	China Interbank Market	China Bond Rating			
Cassa depositi e prestiti S.p.A.	1	4.50	2019/8/1	2022/8/1	3	Financial Bond	China Interbank Market	China Chengxin			
Semiconductor Manufacturing International Corp.	2	3.10	2019/7/25	2020/4/20	0.76	SCP	China Interbank Market	China Chengxin			
Bayerische Motoren Werke (BMW) Finance N.V.	1.5	3.30	2019/7/12	2020/7/12	1	PPN	China Interbank Market	China Chengxin			
Bayerische Motoren Werke (BMW) Finance N.V.	2	3.98	2019/7/12	2022/7/12	3	PPN	China Interbank Market	China Chengxin			
Malayan Banking Berhad	1	3.28	2019/6/21	2020/6/21	1	Financial Bond	China Interbank Market	China Chengxin			
Malayan Banking Berhad	1	3.58	2019/6/21	2022/6/21	3	Financial Bond	China Interbank Market	China Chengxin			
The Republic of Portugal	2	4.09	2019/6/3	2022/6/3	3	International Institutional Bond	China Interbank Market	Lianhe			
Republic of the Philippines	2.5	3.58	2019/5/20	2022/5/20	3	International Institutional Bond	China Interbank Market	Lianhe			
Trafigura Private Trading Enterprise Limited	0.54	5.49	2019/5/20	2022/5/20	3	PPN	China Interbank Market	Lianhe			
CITIC Pacific Limited	1	3.90	2019/5/20	2022/5/20	3	Corporate Bond	Shanghai Stock Exchange	China Chengxin			
Semiconductor Manufacturing International Corp.	1	3.10	2019/4/29	2019/10/26	0.5	SCP	China Interbank Market	China Chengxin			
Semiconductor Manufacturing International Corp.	0.5	3.05	2019/4/29	2019/10/26	0.5	SCP	China Interbank Market	China Chengxin			
China Mengniu Dairy Co. Ltd	1	3.35	2019/4/19	2019/12/30	0.7	SCP	China Interbank Market	China Chengxin			
GLP China Holdings Limited	3.3	4.35	2019/3/18	2028/3/18	9	Corporate Bond	Shenzhen Stock Exchange	Shanghai Brilliance			
United Overseas Bank Ltd	2	3.49	2019/3/14	2022/3/14	3	Commercial Bank Bond	China Interbank Market	China Chengxin			
Bayerische Motoren Werke (BMW) Finance N.V.	3	4.00	2019/3/8	2022/3/8	3	PPN	China Interbank Market	China Chengxin			
Semiconductor Manufacturing International Corp.	1.5	3.57	2019/3/4	2022/3/4	3	MTN	China Interbank Market	China Chengxin/ China Bond Rating			
New Development Bank	2	3.00	2019/2/26	2022/2/26	3	International Institutional Bond	China Interbank Market	China Chengxin/ Lianhe			
New Development Bank	1	3.32	2019/2/26	2024/2/26	5	International Institutional Bond	China Interbank Market	China Chengxin/ Lianhe			
China Everbright Water Ltd	0.7	3.89	2019/1/21	2024/1/21	5	Corporate Bond	Shanghai Stock Exchange	Shanghai Brilliance			

Cross-border Bonds Weekly Report

Beijing Enterprises Group Ltd	Water	1	3.95	2019/1/11	2026/1/11	7	MTN	China Interbank Market	Shanghai Brilliance / Dagong
Beijing Enterprises Group Ltd	Water	1	4.49	2019/1/11	2029/1/11	10	MTN	China Interbank Market	Shanghai Brilliance / Dagong

Sources: Bloomberg, CCX research

本文版权归中诚信国际信用评级有限公司、中国诚信(亚太)信用评级有限公司和/或其被许可人所有。本文件包含的所有信息受法律保护,未经中诚信国际事先书面许可,任何人不得复制、拷贝、重构、转让、传播、转售或进一步扩散,或为上述目的存储本文件包含的信息。

本文件中包含的信息由中诚信国际从其认为可靠、准确的渠道获得,因为可能存在人为或机械错误及其他因素影响,上述信息以提供时现状为准。特别地,中诚信国际对于其准确性、及时性、完整性、针对任何商业目的的可行性及合适性不作任何明示或暗示的陈述或担保。在任何情况下,中诚信国际不对任何人或任何实体就 a) 中诚信国际或其董事、经理、雇员、代理人获取、收集、编辑、分析、翻译、交流、发表、提交上述信息过程中可以控制或不能控制的错误、意外事件或其他情形引起的、或与上述错误、意外事件或其他情形有关的部分或全部损失或损害,或 b) 即使中诚信国际事先被通知该等损失的可能性,任何由使用或不能使用上述信息引起的直接或间接损失承担任何责任。

本文件所包含信息组成部分中信用级别、财务报告分析观察(如有)应该而且只能解释为一种意见,而不能解释为事实陈述或购买、出售、持有任何证券的建议。中诚信国际对上述信用级别、意见或信息的准确性、及时性、完整性、针对任何商业目的的可行性及合适性不作任何明示或暗示的担保。信息中的评级及其他意见只能作为信息使用者投资决策时考虑的一个因素。相应地,投资者购买、持有、出售证券时应该对每一只证券、每一个发行人、保证人、信用支持人作出,自己的研究和评估。



中诚信国际信用评级有限责任公司

地址: 北京市东城区朝阳门内大街

南竹竿胡同 2 号银河 SOHO6 号楼

邮编:100020

电话: (8610) 66428877

传真: (8610) 66426100

网址: http://www.ccxi.com.cn

China Chengxin International Credit Rating Co., Ltd

Address: Building 6, Galaxy SOHO,

No.2 Nanzhugan hutong, Chaoyangmennei Avenue,

Dongcheng district, Beijing, 100020

Tel: (8610) 66428877 Fax: (8610) 66426100

Website: http://www.ccxi.com.cn



中国诚信(亚太)信用评级有限公司

地址: 香港中环康乐广场 1 号

怡和大厦 8 楼 805-808 室

电话: (852) 2860 7111

传真: (852) 2868 0656

网址: http://www.ccxap.com

China Chengxin (Asia Pacific) Credit Ratings Company Limited Address: Suites 805-808, Jardine House, 1 Connaught Place,

Central, Hong Kong

Tel: (852) 2860 7111 Fax: (852) 2868 0656

Website: http://www.ccxap.com