### 2019 Issue 35

From September 9 to September 13

#### Authors

<b>CCXI</b> Overseas	Business Department
Mia Zhu	010-66428877-570
	<u>llzhu@ccxi.com.cn</u>
Lina Wang	010-66428877-451
	jlwang@ccxi.com.cn

#### CCXAP

Jacky Lau	852-28607125
	jacky_lau@ccxap.com
Na Yu	852-28607123
	<u>na_yu@ccxap.com</u>

#### Other

Rong Tian 852-28607119 rong tian@ccxap.com

Date: September 20, 2019

### CCXI & CCXAP

**Cross-border Bonds Weekly Report** 

# ECB cut rates and reintroduced QE; ICBC issued USD 3.2 billion green bonds

# Headline: ECB cut rates and reintroduced QE; oil prices surged due to Saudi oil attack

US-China trade optimism and stimulus package from ECB lifted value of risky assets. On September 11, President Trump announced to postpone increasing tariffs on USD 250 billion worth of Chinese imports to October 15. Meanwhile, China will exempt 16 US imports from its additional tariffs. On September 12, ECB announced interest rate cut and reintroduction of QE, releasing a dovish signal.

The Saudi oil attack on September 14 disrupted half of Saudi Arabia's oil capacity, Oil prices surged after markets reopened on Monday, as investors feared an increase in geopolitical risk and disruption of oil supply.

#### **Exchange Rate:** Onshore and offshore RMB appreciation continued

Onshore and offshore RMB continued to appreciate this week. As of September 12, onshore and offshore RMB exchange rate closed at 7.0788 and 7.0464 respectively, down 361bp and 372bp from last Friday.

# Interest Rate: China Government Bonds yields generally rose; US Treasury yields surged

Due to short term market disturbance, the yields of China Government Bonds generally rose. US Treasury yields surged because of US-China trade optimism and better-than-expected US retail sales in August. As of September 13, the yield spread between China and US 10-year note was 119.2bp, narrowing by 26.5bp from last Friday and widening by 63.9bp from the beginning of the year.

#### **Chinese Offshore Bond Market**

## Primary Market: New issuance rose continuously, and ICBC Hong Kong branch issued USD 3.2 billion green bonds

From September 9 to September 13, there were 19 new issues with a total issued volume of USD 6.8 billion. ICBC Hong Kong branch, the largest issuer this week, issued 5 green bonds, denominated in Chinese yuan, Hong Kong dollar and US dollar, with an aggregate volume of USD 3.2 billion.

## Secondary Market: Returns on investment grade bonds plunged; while returns on high yield bonds rebound

As of September 13, the YTD return on Chinese USD corporate bond index dropped by 40bp over last week to 7.81%, of which investment grade bond index was 7.30%, decreasing by 95bp over last week, and high-yield bond index was 9.26%, increasing by 76bp over the same period.

Panda Bond Market: No new issuance this week

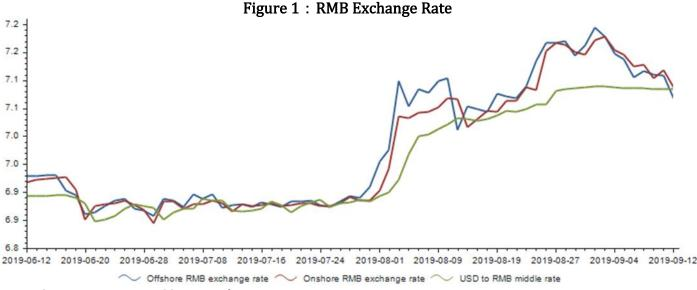
#### Headline: ECB cut rates and reintroduced QE; oil prices surged due to Saudi oil attack

US-China trade optimism and stimulus package from European Central Bank ("ECB") lifted value of risky assets. On September 11, US President Donald Trump announced to postpone increasing tariffs on USD 250 billion worth of Chinese imports from October 1 to October 15. Meanwhile, China will exempt 16 US imports from its additional tariffs. ECB released a stronger than expected dovish signal after the monetary policy meeting on September 12. ECB cut its deposit interest rate, its first rate cut since March, 2016, by 10bp to -0.5% and reintroduced bond purchases at a rate of EUR 20 billion a month from November 1.

The attack on Saudi Aramco's oil-processing plant in Abqaiq and oilfield in Khurais on September 14 disrupted 5.7 million barrels a day of crude oil production (about half of Saudi Arabia's oil capacity, or 5% of the daily global oil supply). This is the largest oil production disruption since Iraq's inversion of Kuwait in 1990. President Trump authorized the use of Strategic Petroleum Reserve, if needed, to stabilize the energy supply. Yet, the oil prices surged on September 16 when markets reopened, of which Brent crude spiked 19% (the biggest single jump since 1991), as investors feared an increase in geopolitical risk and disruption of oil supply.

#### Exchange Rate: Onshore and offshore RMB appreciation continued

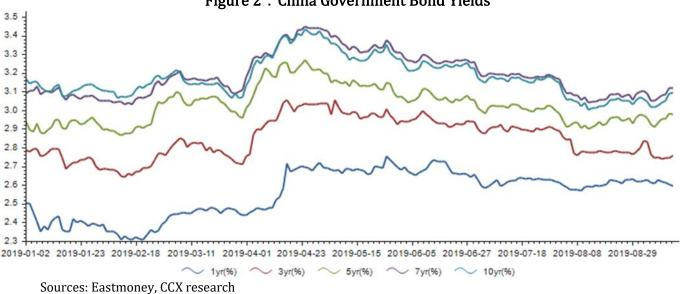
During the week, the intermediate price of the RMB exchange rate revealed a steady trend, while onshore and offshore RMB continued to appreciate. On September 12, offshore RMB rose steadily against USD, breaking the threshold of 7.10 and 7.07, hitting the highest value of 7.0692 since August 23. The onshore RMB exchange rate also broke 7.08. As of September 12, the intermediate price of the RMB exchange rate closed at 7.0846. Both onshore and offshore RMB exchange rate fell substantially, closing at 7.0788 and 7.0464 respectively, down 361bp and 372bp from last Friday.



Sources: Eastmoney, CCX research

#### Interest Rate: China Government Bonds yields generally rose; US Treasury yields surged

During the week, due to short term market disturbance, the yields of China Government Bonds generally rose. Trade policy uncertainties still persist. The surge in market hedging sentiment and the increasing investment by foreign institutions are beneficial to the bond market, thus the downward trend of China Government Bonds yields would possibly last within 2019. As of September 12, the maturity yields of 3-year, 5-year, 7-year and 10-year Government Bonds rose from last Friday, closing at 2.7454%, 2.9802%, 3.1170% and 3.0876%, respectively; the maturity yields of 1-year Government Bonds declined slightly, closing at 2.6012%.



#### Figure 2 : China Government Bond Yields

US Treasury yields surged due to US-China trade optimism and better-than-expected US retail sales in August. As of September 13, the yields on 2-year, 5-year, 10-year and 30-year Treasury note closed at 1.79%, 1.75%, 1.90% and 2.37%, increasing by 26bp, 33bp, 35bp and 35bp over last Friday. In terms of Treasury spreads, the spread between the 2-year and 10-year Treasury bonds widened by 9bp to 11bp from last Friday, and the spread between the 5-year and 30year Treasury bonds widened by 2bp to 62bp from last Friday. As of September 13, the yield spread between China and US 10-year note was 119.2bp, narrowing by 26.5bp from last Friday and widening by 63.9bp from the beginning of the year.

120

100

80

60

40

20

0

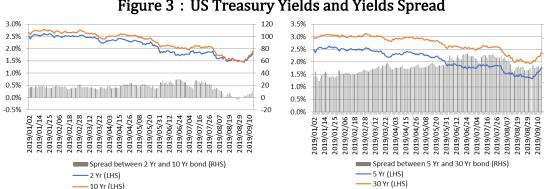
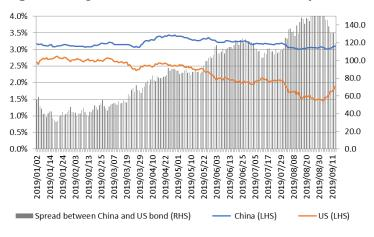


Figure 3 : US Treasury Yields and Yields Spread

Sources: The Federal Reserve, CCX research





Sources: Bloomberg, ChinaBond.com.cn, CCX research

The credit spread of Barclays Asia USD investment bond and high-yield bond narrowed. As of September 13, investment-grade bond spreads narrowed by 6.8bp to 127bp from last week, and high-yield spreads narrowed by 48.6bp to 514bp from last week.

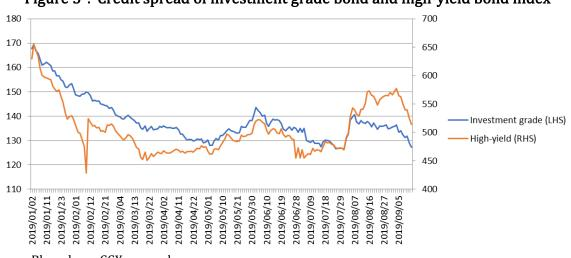


Figure 5 : Credit spread of investment grade bond and high-yield bond index

Sources: Bloomberg, CCX research

#### **Chinese Offshore Bond Market**

# Primary Market: New issuance rose continuously, and ICBC Hong Kong branch issued USD 3.2 billion green bonds

From September 9 to September 13, there were 19 new issues with a total issued volume of USD 6.8 billion. ICBC Hong Kong branch, the largest issuer this week, issued 5 green bonds, denominated in Chinese yuan, Hong Kong dollar and US dollar, with an aggregate volume of USD 3.2 billion.

Pricing date	Obligor	Currency	Amount (million)	Coupon (%)	Maturity	Tenor	Industry	Issuer Rating	Issue Rating
2019/9/9	Industrial & Commercial Bank of China Ltd/Hong Kong	CNY	1,000	3.1	2020/9/16	1	Banks	A1/A/A	A1/-/-
2019/9/9	Industrial & Commercial Bank of China Ltd/Hong Kong	HKD	4,000	2.2	2021/9/16	2	Banks	A1/A/A	A1/-/-
2019/9/9	Industrial & Commercial Bank of China Ltd/Hong Kong	USD	500	2.25	2022/9/16	3	Banks	A1/A/A	A1/-/-
2019/9/9	Industrial & Commercial Bank of China Ltd/Hong Kong	USD	1,000	3ML+67	2022/9/16	3	Banks	A1/A/A	A1/-/-
2019/9/9	Industrial & Commercial Bank of China Ltd/Hong Kong	USD	1,000	3ML+78	2024/9/16	5	Banks	A1/A/A	A1/-/-
2019/9/9	Longfor Group Holdings Ltd	USD	850	3.95	2029/9/16	10	Real Estate	Baa3/BBB/BBB	Baa3/BBB-/BBBe
2019/9/9	9 Tahoe Group Co Ltd		100	11.25	2020/9/11	364D	Real Estate	B3/-/B-	-/-/CCC+e
2019/9/9	Tieling Public Assets Investment & Management Group Co Ltd	CNY	1,430	9.2	2022/9/12	3	Chengtou	-/-/-	-/-/-
2019/9/10	Country Garden Holdings Co Ltd	USD	500	6.15	2025/9/17	6	Real Estate	Ba1/BB+/BBB-	-/-/BBB-e
2019/9/10	Guangxi Communications Investment Group Co Ltd	USD	300	3.5	2022/9/17	3	Chengtou	Baa2/-/BBB	-/-/BBBe
2019/9/10	Shuifa Group Co Ltd	USD	400	4.15	2022/9/17	3	Industrials	Baa3/-/-	Baa3/-/-
2019/9/11	Changde Urban Construction and Investment Group Co Ltd	USD	200	5.8	2022/9/18	3	Chengtou	-/-/BB+	-/-/BB+e
2019/9/11	Tianjin Binhai New Area Construction & Investment Group Co Ltd	USD	300	5.875	2022/9/18	3	Chengtou	Baa2/-/BBB+	Baa2/-/BBB+e
2019/9/12	China Construction Bank Corp/Toronto	CAD	165	3M CDOR+70	2022/9/19	3	Banks	A1/A/A	-/A/-
2019/9/12	Chongqing Casin Group Co Ltd	USD	60	3.85	2022/9/18	3	Financials	_/_/-	-/-/-
2019/9/12	Huai An Traffic Holding Co Ltd	USD	300	6	2022/9/19	3	Chengtou	-/-/BB	-/-/BBe
2019/9/12	Orient Finance Holdings Hong Kong Ltd	USD	160	4.03	2020/9/15	363D	Financials	-/-/-	-/-/-
2019/9/12	BEST Inc	USD	175	1.75	2024/10/1	5	Industrials	-/-/-	-/-/-
2019/9/13	Bank of China Ltd/Sydney	USD	5.1	2.16	2019/12/20	91D	Banks	A1/A/A	-/-/-

 Table 1 : New issuance of Chinese offshore bonds (20190909-20190913)

Sources: Bloomberg, CCX research

#### On September 9, Wuhan Financial Holdings Group Co Ltd announced tap bond offering.

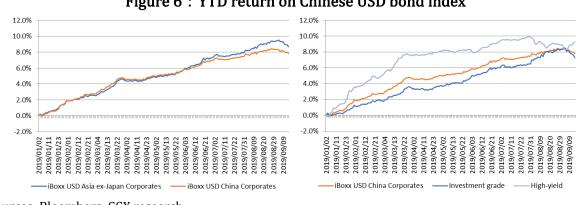
	Table 2 : Tap bond offering(20190909-20190913)										
Pricing date	Obligor	Currency	Amount (million)	Coupon (%)	Maturity	Tenor	Industry	Issuer Rating	Issue Rating		
2019/9/9	Wuhan Financial Holdings Group Co Ltd	USD	442 (reoffered 300)	5.8	2021/12/27	3	Financials	-/-/-	-/-/-		

Sources: Bloomberg, CCX research

Recently, some Chinese entities, including Shandong Iron & Steel Group Co Ltd, Wuhan Metro Group Co Ltd and Zensun Group Ltd, planned to issue offshore bonds.

### Secondary Market: Returns on investment grade bonds plunged; while returns on high yield bonds rebound

As of September 13, the YTD return on Chinese USD corporate bond index dropped by 40bp over last week to 7.81%, of which investment grade bond index was 7.30%, decreasing by 95bp over last week, and high-yield bond index was 9.26%, increasing by 76bp over the same period.





For the credit rating changes of cross-border bond market, the rating agencies taken positive rating actions to 5 Chinese issuers; and negative rating action to 8 Chinese issuers from September 9 to September 13.

_				Latest Rating			Last Rati	ng	Rating		
	Entity	Sector	Sector Entity Rating		utlook Date		Outlook	Date	Agency	Reason of Change	
Inte	rnational Rating:										
	Zhenro Properties Group Ltd	Real Estate	B+	STABLE	2019/9/10	В	POS	2019/5/6	Fitch	Lower leverage	
	Hilong Holding Ltd	Energy	B1	Rating Watch Positive	2019/9/10	B1	STABLE	2019/7/30	Moody's	Strengthened business profile and improvement in debt leverage	
Upgrade	Yango Group Co Ltd	Real Estate	B+	STABLE	2019/9/11	В	POS	2018/10/23	Fitch	Downgrade of its indirect parent, China Energy Engineering Corporation Limited	
	Jiangsu Fangyang Group Co Ltd	Chengtou	BB	STABLE	2019/9/11	BB	Rating Watch Negative	2019/4/10	Fitch	Support from Lianyungang municipality	
	ENN Ecological Holdings Co Ltd	Materials	BB	Rating Watch Positive	2019/9/12	BB	STABLE	2018/12/6	Fitch	Expectation of tighter linkage with the parent given the share transfer plan	

Table 3 : Credit rating changes of cross-border bond market (201909	0909-20190913
---	---------------

Sources: Bloomberg, CCX research

<b>Cross</b> -	border	<b>Bonds</b>	Neekly F	Report

	Zhongrong Xinda Group Co Ltd	Materials	CCC	-	2019/9/10	B-	NEG	2018/12/20	Fitch	Deteriorating liquidity position and weak liquidity management
laue	Power Construction Corp of China Ltd	Industrials	BBB+	STABLE	2019/9/10	A-	STABLE	2018/9/19	Fitch	Lower scoring under Government-Related Entities Rating Criteria
	Kunming Iron & Steel Holdings Co Ltd	Materials	BBB-	STABLE	2019/9/10	BBB	Rating Watch Negative	2019/4/11	Fitch	Weaker creditworthiness of Yunnan province
	China Gezhouba Group Co Ltd	Industrials	BBB	STABLE	2019/9/10	BBB+	STABLE	2018/9/13	Fitch	Downgrade of its indirect parent, China Energy Engineering Corporation Limited
DOWINGLAUE	China Energy Engineering Corp Ltd	Industrials	BBB+	STABLE	2019/9/10	A-	STABLE	2018/9/13	Fitch	Lower scoring under Government-Related Entities Rating Criteria
	Xinyuan Real Estate Co Ltd	Real Estate	B-	STABLE	2019/9/12	В	NEG	2018/8/20	S&P	Tight liquidity
	Yunnan Metropolitan Construction Investment Group Co Ltd	Chengtou	BBB	STABLE	2019/9/13	BBB+	Rating Watch Negative	2019/6/17	Fitch	Weaker creditworthiness of Yunnan province
	ENN Energy Holdings Ltd	Utilities	BBB+	Rating Watch Negative	2019/9/13	BBB+	STABLE	2019/4/29	S&P	Ownership reorganization

Sources: Bloomberg, Wind, CCX research

#### Panda Bond Market: No new issuance this week

As of September 13, there were 16 issuers that issued 27 Panda Bonds in 2019, with a total issuance amount of RMB 41.04 billion, and an average coupon of 3.67%. These bonds were mostly issued in the Interbank Market, with the tenor of 3 years.

#### Table 4 : New issuance of Panda Bond in 2019 (20190101-20190913)

Issuer	Amount (RMB billion)	Coupon (%)	Issue date	Maturity	Tenor	Bond Type	Issue Market	Local Rating Agency
China Power International Development Limited	0.5	2.80	2019/9/3	2020/5/30	0.74	SCP	China Interbank Market	China Chengxin
China Power International Development Limited	2	3.55	2019/9/5	2022/9/5	3	MTN	China Interbank Market	China Chengxin
China Mengniu Dairy Co. Ltd	1	2.96	2019/8/23	2020/2/19	0.5	SCP	China Interbank Market	China Chengxin
Daimler AG	3	3.84	2019/8/12	2022/8/12	3	PPN	China Interbank Market	China Bond Rating
Daimler AG	2	3.53	2019/8/12	2021/8/12	2	PPN	China Interbank Market	China Bond Rating
Cassa depositi e prestiti S.p.A.	1	4.50	2019/8/1	2022/8/1	3	Financial Bond	China Interbank Market	China Chengxin
Semiconductor Manufacturing International Corp.	2	3.10	2019/7/25	2020/4/20	0.76	SCP	China Interbank Market	China Chengxin
Bayerische Motoren Werke (BMW) Finance N.V.	1.5	3.30	2019/7/12	2020/7/12	1	PPN	China Interbank Market	China Chengxin
Bayerische Motoren Werke (BMW) Finance N.V.	2	3.98	2019/7/12	2022/7/12	3	PPN	China Interbank Market	China Chengxin
Malayan Banking Berhad	1	3.28	2019/6/21	2020/6/21	1	Financial Bond	China Interbank Market	China Chengxin

### **Cross-border Bonds Weekly Report**

Malayan Banking Berhad	1	3.58	2019/6/21	2022/6/21	3	Financial Bond	China Interbank Market	China Chengxin
The Republic of Portugal	2	4.09	2019/6/3	2022/6/3	3	International Institutional Bond	China Interbank Market	Lianhe
Republic of the Philippines	2.5	3.58	2019/5/20	2022/5/20	3	International Institutional Bond	China Interbank Market	Lianhe
Trafigura Private Trading Enterprise Limited	0.54	5.49	2019/5/20	2022/5/20	3	PPN	China Interbank Market	Lianhe
CITIC Pacific Limited	1	3.90	2019/5/20	2022/5/20	3	Corporate Bond	Shanghai Stock Exchange	China Chengxin
Semiconductor Manufacturing International Corp.	1	3.10	2019/4/29	2019/10/26	0.5	SCP	China Interbank Market	China Chengxin
Semiconductor Manufacturing International Corp.	0.5	3.05	2019/4/29	2019/10/26	0.5	SCP	China Interbank Market	China Chengxin
China Mengniu Dairy Co. Ltd	1	3.35	2019/4/19	2019/12/30	0.7	SCP	China Interbank Market	China Chengxin
GLP China Holdings Limited	3.3	4.35	2019/3/18	2028/3/18	9	Corporate Bond	Shenzhen Stock Exchange	Shanghai Brilliance
United Overseas Bank Ltd	2	3.49	2019/3/14	2022/3/14	3	Commercial Bank Bond	China Interbank Market	China Chengxin
Bayerische Motoren Werke (BMW) Finance N.V.	3	4.00	2019/3/8	2022/3/8	3	PPN	China Interbank Market	China Chengxin
Semiconductor Manufacturing International Corp.	1.5	3.57	2019/3/4	2022/3/4	3	MTN	China Interbank Market	China Chengxin/ China Bond Rating
New Development Bank	2	3.00	2019/2/26	2022/2/26	3	International Institutional Bond	China Interbank Market	China Chengxin/ Lianhe
New Development Bank	1	3.32	2019/2/26	2024/2/26	5	International Institutional Bond	China Interbank Market	China Chengxin/ Lianhe
China Everbright Water Ltd	0.7	3.89	2019/1/21	2024/1/21	5	Corporate Bond	Shanghai Stock Exchange	Shanghai Brilliance
Beijing Enterprises Water Group Ltd	1	3.95	2019/1/11	2026/1/11	7	MTN	China Interbank Market	Shanghai Brilliance / Dagong
Beijing Enterprises Water Group Ltd	1	4.49	2019/1/11	2029/1/11	10	MTN	China Interbank Market	Shanghai Brilliance / Dagong

Sources: Bloomberg, CCX research

本文版权归中诚信国际信用评级有限公司、中国诚信(亚太)信用评级有限公司和/或其被许可人所有。本文件包含的所有信息受法律保护,未经中诚信国际事先书面许可,任何人不得复制、拷贝、重构、转让、传播、转售或进一步扩散,或为上述目的存储本文件包含的信息。

本文件中包含的信息由中诚信国际从其认为可靠、准确的渠道获得,因为可能存在人为或机械错误及其他因素影响,上述信息 以提供时现状为准。特别地,中诚信国际对于其准确性、及时性、完整性、针对任何商业目的的可行性及合适性不作任何明示或暗示 的陈述或担保。在任何情况下,中诚信国际不对任何人或任何实体就 a)中诚信国际或其董事、经理、雇员、代理人获取、收集、编 辑、分析、翻译、交流、发表、提交上述信息过程中可以控制或不能控制的错误、意外事件或其他情形引起的、或与上述错误、意外 事件或其他情形有关的部分或全部损失或损害,或 b)即使中诚信国际事先被通知该等损失的可能性,任何由使用或不能使用上述信 息引起的直接或间接损失承担任何责任。

本文件所包含信息组成部分中信用级别、财务报告分析观察(如有)应该而且只能解释为一种意见,而不能解释为事实陈述或购 买、出售、持有任何证券的建议。中诚信国际对上述信用级别、意见或信息的准确性、及时性、完整性、针对任何商业目的的可行性 及合适性不作任何明示或暗示的担保。信息中的评级及其他意见只能作为信息使用者投资决策时考虑的一个因素。相应地,投资者 购买、持有、出售证券时应该对每一只证券、每一个发行人、保证人、信用支持人作出,自己的研究和评估。

**巾诚信国际** CCXI

#### 中诚信国际信用评级有限责任公司

- 地址: 北京市东城区朝阳门内大街 南竹竿胡同 2 号银河 SOHO6 号楼 邮编: 100020
- 电话: (8610) 66428877
- 传真: (8610) 66426100
- 网址: http://www.ccxi.com.cn



中国诚信(亚太)信用评级有限公司

- 地址: 香港中环康乐广场1号 怡和大厦8楼805-808室
- 电话: (852) 2860 7111
- 传真: (852) 2868 0656
- 网址: http://www.ccxap.com

China Chengxin International Credit Rating Co., Ltd Address: Building 6, Galaxy SOHO, No.2 Nanzhugan hutong, Chaoyangmennei Avenue, Dongcheng district, Beijing, 100020 Tel: (8610) 66428877 Fax: (8610) 66426100 Website: http://www.ccxi.com.cn

China Chengxin (Asia Pacific) Credit Ratings Company Limited
Address: Suites 805-808, Jardine House, 1 Connaught Place,
Central, Hong Kong
Tel: (852) 2860 7111
Fax: (852) 2868 0656
Website: http://www.ccxap.com