2020 Issue 7

From March 2 to March 6

Authors

CCXI Overseas Business Department

Mia Zhu 010-66428877-570

llzhu@ccxi.com.cn

Lina Wang 010-66428877-451

jlwang@ccxi.com.cn

CCXAP

Vincent Tong 852-28607121

vincent tong@ccxap.com

Jacky Lau 852-28607125

jacky lau@ccxap.com

Other

Christine 010-66428877-203
Zhang ttzhang@ccxi.com.cn

Date: March 13, 2020

CCXI & CCXAP

Cross-border Bonds Weekly Report

Fed made emergency rate cut; Treasury yields hit record low

Headline: Fed made emergency rate cut; equity market and oil price crashed

On March 3, the US Federal Reserve slashed interest rates by 50bp in response to the coronavirus outbreak, which was the first emergency move since the 2008 financial crisis. As the oil production cuts collapsed with no deal, oil prices plunged and stock market crashed, of which US stock market hit the halt level. So far, the economic impacts of coronavirus have not reflected on data. The economic policy uncertainty index reached a high level, and the market also expected the Fed would further deliver interest rate cuts in the coming months.

Exchange Rate: RMB exchange rate continued to decline

Affected by the drop of confirmed cases of coronavirus in China and the Fed's interest rate cut, the RMB exchange rate continued to fall. As of March 6, the intermediate price of the RMB exchange rate closed at 6.9337.

Interest Rate: China Government Bond and US Treasury yields declined; US Treasury yields hit record low

Affected by the coronavirus outbreak and economic recession, investors shifted their capital to safe assets, leading to a drop in China Government Bond and US Treasury yields. US 10-year and 30-year Treasury yields hit historical lows of 0.71% and 1.22%, respectively. As of March 6, the yield spread between China and US 10-year note was 186.6bp, widening by 27.7bp from last Friday and 59.4bp from the beginning of the year.

Chinese Offshore Bond Market

Primary Market: New issues dropped, real estate companies were the key issuers

From March 2 to March 6, there were 14 new issues with a total volume of USD3.24 billion, decreased by 68.0% from last week. Real estate companies were the key issuers, with an amount of USD1.46 billion in aggregate, representing 45.0% of total issues.

Secondary Market: Return on investment-grade and high-yield bonds surged

As of March 6, the YTD return on Chinese USD corporate bond index rose by 105bp over last week to 2.97%, of which investment-grade bond index was 4.07% and high-yield bond index was 0.77%, increasing by 135bp and 45bp over last week, respectively.

Risk Event: Macrolink Holding's onshore MTN defaulted

Panda Bond Market: BMW Finance issued 2 PPNs

On March 4, the 2020 BMW Finance N.V. PPN Series I (Bond Connect) Tranche 1&2 were successfully issued in the Interbank Market. BMW Finance raised RMB1.5 billion at a coupon rate of 2.90% in the Tranche 1 bond with a tenor of 1 year, and RMB2 billion at a coupon rate of 3.35% in the Tranche 2 bond with a tenor of 3 years. China Chengxin International Credit Rating Co., Ltd. has assigned the credit rating of AAA to the issuer.

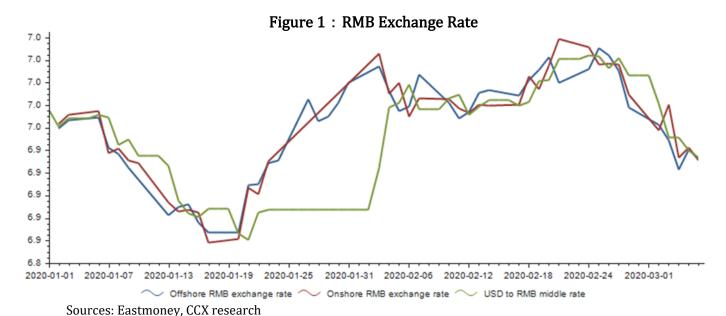
Headline: Fed made emergency rate cut; equity market and oil price crashed

On March 3, the US Federal Reserve slashed interest rates by 50bp to a range of 1%-1.25% in response to the coronavirus outbreak. This was the first emergency rate move since the 2008 financial crisis. However, the rate cut was unable to get good feedback from the market given the high uncertainty in the US economy. On March 6, Russia and OPEC failed to reach an agreement on oil production cuts, causing 10% drop in oil prices. Brent crude crashed 31% and WTI crude plunged 27% after market open on March 9, as Saudi Arabia launched oil price war after the deal collapsed. On the same day, three major US stock indices slumped over 7%, triggering a trading halt. It was the first time ever since 1997. The market panic also pushed the US Treasury yield curve down to below 1%.

So far, the economic impacts of coronavirus have not reflected on data. The economic policy uncertainty index ("EPU") reached a high level. Goldman Sachs expected that the Fed would further deliver interest rate cuts of 50bp on March 17-18 meeting and another 50bp on April 28-29 meeting, and the policy interest rate would drop to a range of 0%-0.25%.

Exchange Rate: RMB exchange rate continued to decline

During the week, affected by the drop of confirmed cases of coronavirus in China and the Fed's interest rate cut, the RMB exchange rate continued to fall after breaking the threshold of "7". As of March 6, the intermediate price of the RMB exchange rate closed at 6.9337, down 729bp from last Friday. Onshore and offshore RMB exchange rate declined 588bp and 462bp, closing at 6.9308 and 6.9321.



Interest Rate: China Government Bond and US Treasury yields declined; US Treasury yields hit record low

Affected by the spread of coronavirus and economic recession, the capital market experienced a sharp fluctuation and the global central banks generally adopt monetary easing policies. China Government Bond yields declined alongside the rise of risk aversion sentiment. As of March 6, 1-year, 3-year, 5-year, 7-year and 10-year Government Bond yield declined from last Friday, closing at 1.9130%, 2.2265%, 2.4575%, 2.6231% and 2.6280% respectively. According to the China Central Depository and Clearing Co Ltd, foreign investors enlarged their holding of Chinese onshore bonds by RMB65.717 billion (3.48% increase) during February, which is the 15th consecutive month of the increase in holdings. By the end of February, foreign investors held RMB1,951.602 billion of Chinese onshore bonds, a 29.03% year-over-year increase.

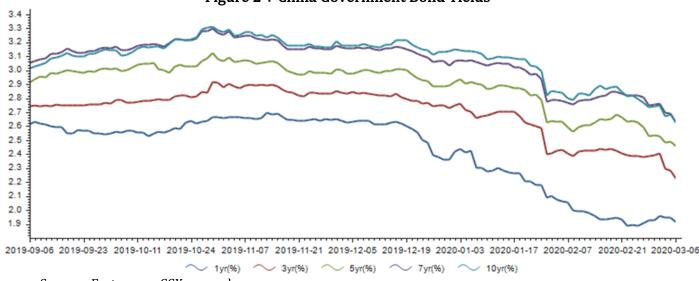
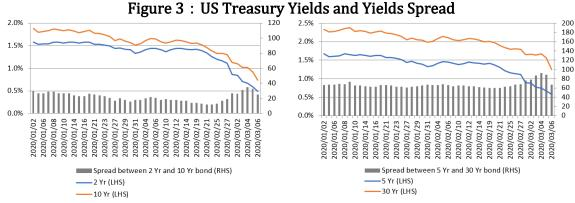


Figure 2: China Government Bond Yields

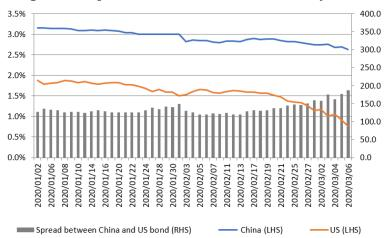
Sources: Eastmoney, CCX research

The global coronavirus outbreak sparked a series of sell-off on global equity markets. Capital flowed into safe assets leading to a significant drop in US Treasury bond yields. 10-year and 30-year Treasury yields hit historical lows of 0.71% and 1.22%, respectively. As of March 6, the 2-year, 5-year, 10-year and 30-year Treasury yields closed at 0.49%, 0.58%, 0.74% and 1.25%, decreasing by 37bp, 31bp, 39bp and 40bp, respectively, over last Friday. In terms of Treasury yield spreads, the spread between the 2-year and 10-year decreased by 2bp to 25bp, while the spread between the 5-year and 30-year decreased by 9bp to 67bp from last Friday. As of March 6, the yield spread between China and US 10-year note was 186.6bp, widening by 27.7bp from last Friday and 59.4bp from the beginning of the year.



Sources: The Federal Reserve, CCX research

Figure 4: Spread between China and US 10-year bond



Sources: Bloomberg, ChinaBond.com.cn, CCX research

The credit spread of Barclays Asia USD investment bond and high-yield bond widened. As of March 6, investment-grade bond spreads increased by 11.8bp to 151bp from last week, while high-yield spreads increased by 22.7bp to 588bp from last week.

Figure 5: Credit spread of investment grade bond and high-yield bond index 600



Sources: Bloomberg, CCX research

Chinese Offshore Bond Market

Primary Market: New issues dropped, real estate companies were the key issuers

From March 2 to March 6, there were 14 new issues with a total volume of USD3.24 billion, decreased by 68.0% from last week. Real estate companies were the key issuers, with an amount of USD1.46 billion in aggregate, representing 45.0% of total issues.

Table 1: New issuance of Chinese offshore bonds (20200302-20200306)

Pricing Date	Obligor	Currency	Amount (million)	Coupon (%)	Maturity	Tenor	Industry	Issuer Rating (Moody's/S&P/ Fitch)	Issue Rating (Moody's/S&P/ Fitch)
2020/3/2	Bank of China Ltd/Hong Kong	EUR	19	0	2021/3/4	364D	Banks	A1/A/A	-/-/-
2020/3/3	Jian Jinggangshan Development Zone Jinluling Economic Development Co Ltd	USD	200	4	2023/3/10	3	Chengtou	-/-/-	-/-/-
2020/3/3	LVGEM China Real Estate Investment Co Ltd	USD	450	12	2023/3/10	3	Real Estate	B3/-/B	-/-/B
2020/3/4	Jingrui Holdings Ltd	USD	190	12.75	2022/3/11	2	Real Estate	B2/B/-	B3/-/-
2020/3/4	JY Grandmark Holdings Ltd	USD	150	7.5	2021/3/9	364D	Real Estate	-/-/-	-/-/-
2020/3/4	Sinic Holdings Group Co Ltd	USD	280	11.75	2021/3/10	364D	Real Estate	-/-/-	-/-/-
2020/3/5	Haitong Securities Co Ltd	USD	670	2.107	2025/3/12	5	Financials	-/BBB/-	-/BBB/-
2020/3/5	Huatai International Financial Holdings Co Ltd	USD	5	0	2021/11/15	1.7	Financials	-/BBB/-	-/-/-
2020/3/5	Industrial & Commercial Bank of China Ltd/Luxembourg	USD	150	3ML+50	2023/3/12	3	Banks	A1/A/A	-/-/-
2020/3/5	Metallurgical Corp of China Ltd	USD	400	3.25	-	Perpetual	Materials	Baa1/BBB+/BBB+	Baa2/-/-
2020/3/5	NIO Inc	USD	235	0	2021/3/5	359D	Consumer Discretionary	-/-/-	-/-/-
2020/3/5	Yango Group Co Ltd	USD	188	6.8	2021/3/11	364D	Real Estate	B1/B/B+	-/-/-
2020/3/6	Xi'an Aerospace High-Tech Industry Development Co Ltd	USD	100	6.5	2023/3/12	3	Chengtou	-/-/-	-/-/-
2020/3/6	Zensun Group Ltd	USD	200	12.5	2022/9/13	2.5	Real Estate	B1/-/-	B2/-/-

Sources: Bloomberg, CCX research

China National Chemical Corporation announced tap bond offering on March 3.

Table 2: Tap bond offering of Chinese offshore bonds (20200302-20200306)

Pricing date	Obligor	Currency	Amount (million)	Coupon (%)	Maturity	Tenor	Industry	Issuer Rating	Issue Rating
2020/3/3 China N	National Chemical Corp	USD	1,100 (reoffered 200)	3.375	2024/6/19	5	Materials	Baa2/BBB/ A-	Baa2/-/A-

Sources: Bloomberg, CCX research

Secondary Market: Return on investment-grade and high-yield bonds surged

As of March 6, the YTD return on Chinese USD corporate bond index rose by 105bp over last week to 2.97%, of which investment-grade bond index was 4.07% and high-yield bond index was 0.77%, increasing by 135bp and 45bp over last week, respectively.



Figure 6: YTD return on Chinese USD bond index

Sources: Bloomberg, CCX research

For the rating actions of cross-border bond market, the rating agencies took negative rating actions on 4 Chinese issuers from March 2 to March 6.

Table 3: Credit rating changes of cross-border bond market (20200302-20200306)

		. Groundrau		500 01 01 0.	oo boraar					,	
			Current Rating				Previous Ra	iting	Rating	Reason of	
Entity		Sector	Entity Rating	Outlook	Date	Entity Rating	Outlook	Date	Agency	Change	
Inte	ernational Rating:										
ade	Yida China Holdings Ltd	Real Estate	Caa2	NEG	2020/3/2	Caa1	NEG	2019/11/28	Moody's	Launch of a tender offer	
Downgrade	Oceanwide Holdings Co Ltd	Real Estate	CCC	Rating Watch Negative	2020/3/3	CCC+	NEG	2019/9/30	S&P	Asset sales delay amid coronavirus outbreak	
Dor	nestic Rating:										
Downgrade	Qinghai Provincial Investment Group Co Ltd	Materials	С	STABLE	2020/3/2	ВВВ	NEG	2019/6/27	CSCI Pengyuan	USD bond defaulted	
	Macrolink Holding Co Ltd	Financials	A+	NEG	2020/3/5	AA	NEG	2020/1/21	Golden Credit	Tightened liquidity, profitability and cash from operations dropped	

Sources: Bloomberg, Wind, CCX research

Risk Event: Macrolink Holding's onshore MTN defaulted

On March 6, Macrolink Holding Co Ltd ("Macrolink Holding" or the "Company") was unable to pay back the principal and interest on an onshore medium term note ("15新华联控MTN001") of approximately RMB1.0698 billion. The Company explained that its businesses including tourism, retail, hotel, food and beverage, as well as oil trading were hurt by the coronavirus outbreak, and its cash collection in the first 2 months of 2020 reduced by over RMB6 billion. According to Bloomberg, the Company had over RMB5 billion outstanding onshore bonds (excluding the defaulted bond on March 6) and USD208 million offshore bonds.

Panda Bond Market: BMW Finance issued 2 PPNs

On March 4, the 2020 BMW Finance N.V. ("BMW Finance") PPN Series I (Bond Connect) Tranche 1&2 were successfully issued in the Interbank Market. BMW Finance raised RMB1.5 billion at a coupon rate of 2.90% in the Tranche 1 bond with a tenor of 1 year, and RMB2 billion at a coupon rate of 3.35% in the Tranche 2 bond with a tenor of 3 years. China Chengxin International Credit Rating Co., Ltd. has assigned the credit rating of AAA to the issuer.

As of March 6, there were 5 issuers that issued 6 Panda Bonds in 2020, with a total issuance volume of RMB10 billion and an average coupon of 3.07%. These bonds were mostly short/medium-term bonds and were issued in the Interbank Market.

Table 4: New issuance of Panda Bond in 2020 (20200101-20200306)

Issuer	Amount (RMB billion)	Coupon (%)	Issue date	Maturity	Tenor	Bond Type	Issue Market	Local Rating Agency
BMW Finance N.V.	2	3.35	2020/3/4	2023/3/4	3	PPN	China Interbank	China
							Market	Chengxin
BMW Finance N.V.	1.5	2.90	2020/3/4	2021/3/4	1	PPN	China Interbank	China
							Market	Chengxin
Hengan International Group	1	2.85	2020/2/28	2020/11/24	0.74	SCP	China Interbank	China
Company Limited	1	2.03	2020/2/20	2020/11/24	0.74	SUP	Market	Chengxin
Semiconductor Manufacturing	4.5	2.40	2020 /4 /42	2020 /5 /20	0.07	CCD	China Interbank	China
International Corporation	1.5	2.40	2020/1/13	2020/5/28	0.37	SCP	Market	Chengxin
Yuexiu Transport Infrastructure	1	2.47	2020 /1 /10	2022 /1 /10	2	MOTINI	China Interbank	China
Limited	1	3.47	2020/1/10	2023/1/10	3	MTN	Market	Chengxin
Daimlan Intermetional Finance DV	2	3.50	2020/1/9	2022/1/9	2	PPN	China Interbank	
Daimler International Finance BV	3						Market	

Sources: Bloomberg, CCX research

本文版权归中诚信国际信用评级有限公司、中国诚信(亚太)信用评级有限公司和/或其被许可人所有。本文件包含的所有信息受法律保护,未经中诚信国际事先书面许可,任何人不得复制、拷贝、重构、转让、传播、转售或进一步扩散,或为上述目的存储本文件包含的信息。

本文件中包含的信息由中诚信国际从其认为可靠、准确的渠道获得,因为可能存在人为或机械错误及其他因素影响,上述信息以提供时现状为准。特别地,中诚信国际对于其准确性、及时性、完整性、针对任何商业目的的可行性及合适性不作任何明示或暗示的陈述或担保。在任何情况下,中诚信国际不对任何人或任何实体就 a) 中诚信国际或其董事、经理、雇员、代理人获取、收集、编辑、分析、翻译、交流、发表、提交上述信息过程中可以控制或不能控制的错误、意外事件或其他情形引起的、或与上述错误、意外事件或其他情形有关的部分或全部损失或损害,或 b) 即使中诚信国际事先被通知该等损失的可能性,任何由使用或不能使用上述信息引起的直接或间接损失承担任何责任。

本文件所包含信息组成部分中信用级别、财务报告分析观察(如有)应该而且只能解释为一种意见,而不能解释为事实陈述或购买、出售、持有任何证券的建议。中诚信国际对上述信用级别、意见或信息的准确性、及时性、完整性、针对任何商业目的的可行性及合适性不作任何明示或暗示的担保。信息中的评级及其他意见只能作为信息使用者投资决策时考虑的一个因素。相应地,投资者购买、持有、出售证券时应该对每一只证券、每一个发行人、保证人、信用支持人作出,自己的研究和评估。



中诚信国际信用评级有限责任公司

地址: 北京市东城区朝阳门内大街

南竹竿胡同 2 号银河 SOHO6 号楼

邮编:100020

电话: (8610) 6642 8877

传真: (8610) 6642 6100

网址: http://www.ccxi.com.cn

China Chengxin International Credit Rating Co., Ltd

Address: Building 6, Galaxy SOHO,

No.2 Nanzhugan hutong, Chaoyangmennei Avenue,

Dongcheng district, Beijing, 100020

Tel: (8610) 6642 8877 Fax: (8610) 6642 6100

Website: http://www.ccxi.com.cn



中国诚信(亚太)信用评级有限公司

地址: 香港中环康乐广场 1 号

怡和大厦 8 楼 805-808 室

电话: (852) 2860 7111

传真: (852) 2868 0656

网址: http://www.ccxap.com

China Chengxin (Asia Pacific) Credit Ratings Company Limited Address: Suites 805-808, Jardine House, 1 Connaught Place,

Central, Hong Kong

Tel: (852) 2860 7111 Fax: (852) 2868 0656

Website: http://www.ccxap.com