### 2020 Issue 11

From March 30 to April 3

#### Authors

 CCXI Overseas Business Department

 Mia Zhu
 010-66428877-570

 <a href="mailto:lizhu@ccxi.com.cn">lizhu@ccxi.com.cn</a>

 Lina Wang
 010-66428877-451

#### CCXAP

Jacky Lau	852-28607125
	<u>jacky_lau@ccxap.com</u>
Vincent Tong	852-28607121
	vincent_tong@ccxap.com

#### Other

Elle Hu

852-28607123 <u>elle\_hu@ccxap.com</u>

jlwang@ccxi.com.cn

Date: April 9, 2020

### CCXI & CCXAP

**Cross-border Bonds Weekly Report** 

## US employment slumped amid the epidemic, Chinese IT companies issued onshore and offshore bonds

## **Headline:** US employment slumped amid the pandemic, and economy may enter recession

The US March nonfarm payrolls reduced by 701,000, significantly lower than the market expectation of 100,000 jobs losses. In addition, US unemployment rate rose from 3.5% in February to 4.4% in March, which was the largest over-the-month increase since 1975. However, the March nonfarm payrolls may underestimate the adverse impacts of coronavirus as the data reference period was before the tightening control on coronavirus prevention. It is expected that unless the coronavirus figures show downward trend, the labor market could get worse and the US economy may enter recession.

#### Exchange Rate: Intermediate price of RMB rose

Affected by the pandemic, the intermediate price of RMB exchange rate rose. As of April 3, the intermediate price of the RMB exchange rate closed at 7.1104.

## **Interest Rate:** Chinese Government Bond and US Treasury yields declined

Amid the global monetary easing tide, China Government Bond yields declined as the PBoC announced to cut the reserve requirement ratio and the interest rate on excess reserves for financial institutions with the central bank. US Treasury yields dropped as the US coronavirus crisis deepened and economic data showed a worse-than-expected impact. As of April 3, the yield spread between China and US 10-year note was 200.2bp, widening by 6.7bp from last Friday and 73.0bp from the beginning of the year.

#### **Chinese Offshore Bond Market**

Primary Market: New issuance slightly rebounded, Baidu priced USD1 billion senior notes

From March 30 to April 3, there were 9 new issues with a total issued volume of USD1.426 billion, increasing by 62.6% as compared to last week. Baidu Inc was the largest issuers that priced 2 tranches senior notes with a total volume of USD1 billion.

### Secondary Market: Chinese dollar bonds slightly fluctuated in the secondary market

Chinese dollar bonds slightly fluctuated in the secondary market. As of April 3, the YTD return on Chinese USD corporate bond index increased by 9bp from last Friday to -2.14%. The return of sector indices diverged, of which the non-financial index rose, while the financial and real estate indices dropped.

Rating Actions: Rating agencies takes a series of negative actions on Chinese corporates amid ongoing epidemic

Risk Event: MIE Holdings warned of USD bond interest payment uncertainty, Luckin Coffee engaged in financial fraud

## Panda Bond Market: Xiaomi and NDB issued 2 epidemic prevention and control debts

On April 3, Xiaomi issued 2020 Private Placement Note (Series I) (epidemic prevention and control debt) in the interbank market, which is the first IT company to debut in the Panda Bond Market. Xiaomi raised RMB1 billion at a coupon rate of 2.78% with a tenor of 365 days. CCXI assigned the credit rating of AAA to the issuer. On the same day, New Development Bank 2020 Renminbi Bond (Series I) (Coronavirus Combating Bond) (Bond Connect) was also issued in the interbank market, raising RMB5 billion at a coupon rate of 2.43% with a tenor of 3 years.

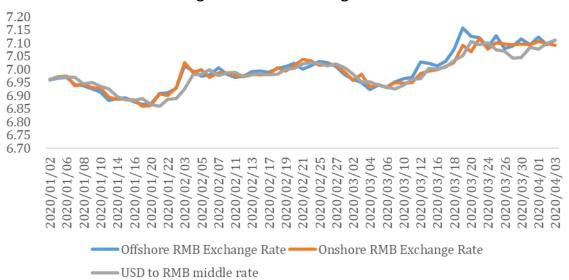
#### Headline: US employment slumped amid the pandemic, and economy may enter recession

On April 3, the data from US Department of Labor showed that the US have ended a 113-month job creation streak. The March nonfarm payrolls reduced by 701,000, significantly lower than the market expectation of 100,000 jobs losses. This was the first decline in payroll growth since September 2010, and came close to the May 2009 financial crisis peak of 800,000. In addition, US unemployment rate rose from 3.5% in February to 4.4% in March, which was the largest over-the-month increase since 1975. Following last week's record high initial job claims, the weak nonfarm payrolls indicated that US employment faced a serious shock amid the pandemic.

The household survey reference period is generally the calendar week that contains the 12th day of the month, in this case March 8 through March 14. However, majority of the US economic activities started slowing down since the US government declared national emergency on March 13, so the March employment data may underestimate the adverse impacts of coronavirus. According to WHO, as of April 7, the US recorded the highest number infection cases (333,811) and deaths (9,559) in the world, and has not yet seen the turning point of the pandemic. It is expected that unless the coronavirus figures show downward trend, the labor market could get worse and the US economy may enter recession.

#### Exchange Rate: Intermediate price of RMB rose

During the week, affected by the pandemic, the intermediate price of RMB exchange rate rose. As of April 3, the intermediate price of the RMB exchange rate closed at 7.1104, up 677bp from last Friday. Onshore RMB exchange rate declined 25bp, closing at 7.0903; offshore RMB exchange rate closed at 7.1118, up 242 from last Friday.





Sources: Eastmoney, CCX research

#### Interest Rate: Chinese Government Bond and US Treasury yields declined

Amid the outbreak of coronavirus and global monetary easing tide, China Government Bond yields declined as the People's Bank of China ("PBoC") announced to cut the reserve requirement ratio and the interest rate on excess reserves for financial institutions with the central bank. As of April 3, the 1-year, 3-year, 5-year, 7-year and 10-year Government Bond yields declined from last Friday, closing at 1.6548%, 2.0076%, 2.3142%, 2.5546% and 2.5965% respectively.

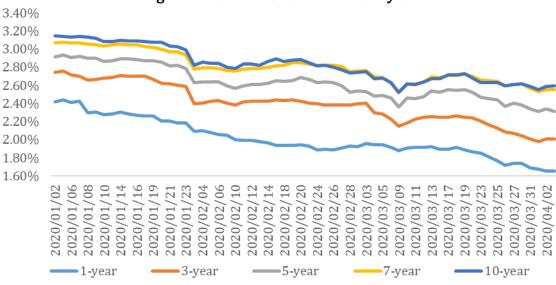
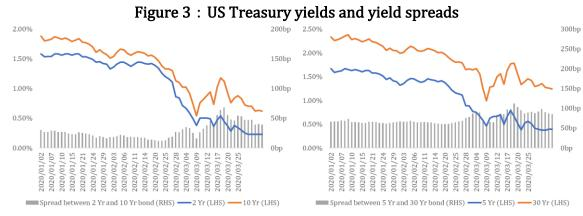


Figure 2 : China Government Bond yields

US Treasury yields dropped as the US coronavirus crisis deepened and economic data showed a worse-than-expected impact. For example, US March non-farm payrolls fell by 701,000, much lower than the market expectation of 100,000 jobs losses. As of April 3, 2-year, 5-year, 10-year and 30-year Treasury yields closed at 0.23%, 0.39%, 0.62% and 1.24%, decreasing by 2bp, 2bp, 10bp and 5bp over last Friday, respectively. In terms of Treasury yield spreads, the spread between the 2-year and 10-year decreased by 8bp to 39bp from last Friday, while the spread between the 5-year and 30-year decreased by 3bp to 85bp.



Sources: ChinaBond.com.cn, CCX research

As of April 3, the yield spread between China and US 10-year note was 200.2bp, widening by 6.7bp from last Friday and 73.0bp from the beginning of the year.

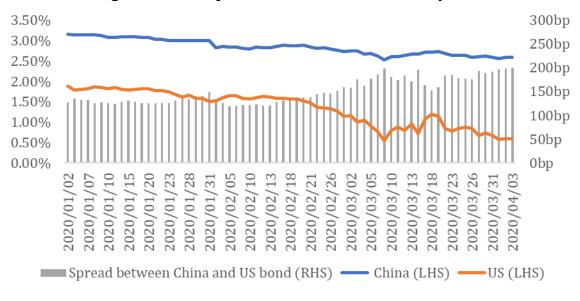


Figure 4 : Yield spread between China and US 10-year note

Sources: Bloomberg, ChinaBond.com.cn, CCX research

#### **Chinese Offshore Bond Market**

#### Primary Market: New issuance slightly rebounded, Baidu priced USD1 billion senior notes

From March 30 to April 3, there were 9 new issues with a total issued volume of USD1.426 billion, increasing by 62.6% as compared to last week. Baidu Inc was the largest issuers that priced 2 tranches senior notes with a total volume of USD1 billion.

Pricing Date	Obligor	Currency	Amount (million)	Coupon (%)	Maturity	Tenor	Industry	Issuer Rating (Moody's/S&P/ Fitch)	Issue Rating (Moody's/S&P/ Fitch)
2020/3/30	Industrial & Commercial Bank of China Ltd	GBP	250	0	2020/8/3	124D	Banks	A1/A/A	-/-/-
2020/3/31	Guizhou Shuanglong Airport Development and Investment Group Co Ltd	USD	26	4	2023/3/22	3	Chengtou	-/-/-	-/-/-
2020/4/1	Baidu Inc	USD	600	3.075	2025/4/7	5	Communications	A3/-/A	A3/-/A
2020/4/1	Baidu Inc	USD	400	3.425	2030/4/7	10	Communications	A3/-/A	A3/-/A
2020/4/1	China Industrial Securities International Financial Group Ltd	USD	8	11	2021/4/9	1	Financials	-/-/-	-/-/-
2020/4/1	China Industrial Securities International Financial Group Ltd	USD	13	11	2021/4/9	1	Financials	-/-/-	-/-/-
2020/4/1	China Industrial Securities International Financial Group Ltd	USD	15	11	2021/4/9	1	Financials	-/-/-	-/-/-
2020/4/1	China Industrial Securities International Financial Group Ltd	USD	15	11	2021/4/9	1	Financials	-/-/-	-/-/-
2020/4/1	Neijiang Investment Holding Group Co Ltd	USD	40	3.8	2023/4/8	3	Chengtou	-/-/-	-/-/-

Table 1 : New issuance of Chinese offshore bonds (20200330-20200403)

Sources: Bloomberg, CCX research

#### Secondary Market: Chinese dollar bonds slightly fluctuated in the secondary market

Chinese dollar bonds slightly fluctuated in the secondary market. As of April 3, the YTD return<sup>1</sup> on Chinese USD corporate bond index increased by 9bp from last Friday to -2.14%, of which investment grade bond index was 0.57% and high-yield bond index was -7.48%, increasing by 26bp and decreasing by 25bp respectively. The return of sector indices diverged. The return on non-financial index rose by 30bp over last Friday to -0.10%, while the financial index dropped by 6bp to 3.60% and the real estate index dropped by 17bp to 6.56%.

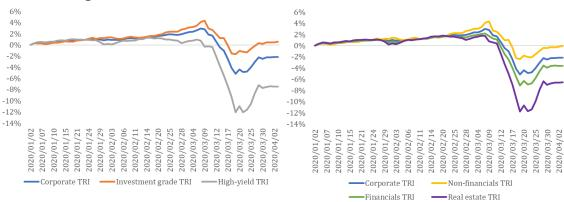


Figure 5 : YTD return on Markit IBoxx Chinese USD bond index

Sources: Bloomberg, CCX research

As of April 3, the yield-to-worst of Chinese dollar bonds increased by 2bp to 4.49% from last Friday, of which investment grade bond index rose by 3bp to 2.98%, while the high-yield bond index declined by 6bp to 12.02%.

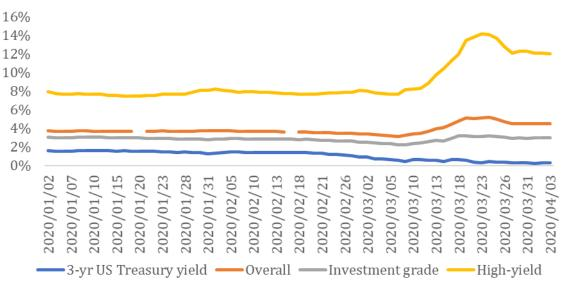


Figure 6 : Yield-to-worst of Bloomberg Barclays Chinese USD bond index

Sources: Bloomberg, CCX research

<sup>&</sup>lt;sup>1</sup> Year-to-date return measures the return since January 2, 2020.

# Rating Actions: Rating agencies takes a series of negative actions on Chinese corporates amid ongoing epidemic

From March 30 to April 3, the rating agencies took positive rating action on 1 Chinese issuer; and negative rating actions on 22 Chinese issuers.

#### **Current Rating Previous Rating** Rating Reason of Entity Sector Entity Entity Outlook Outlook Agency Change Date Date Rating Rating International Rating: Yida China Holdings Completion of СС Real Estate \_ 2020/3/31 RD \_ 2020/3/31 Fitch Upgrade Ltd exchange offer Yida China Holdings Completion of Real Estate CCC-2020/4/1 SD 2020/3/27 S&P \_ Ltd exchange offer Yida China Holdings Distressed debt **Real Estate** RD 2020/3/31 С 2020/2/27 Fitch Ltd exchange Anhui Transportation Industrials NEG 2020/3/31 STABLE 2019/9/12 Baa1 Baa1 Moody's Holding Group Co Ltd Guangxi Communications Industrials Baa2 NEG 2020/3/31 Baa2 STABLE 2019/8/29 Moody's Investment Group Co Ltd Guangzhou Communications Industrials Baa2 NEG 2020/3/31 Baa2 STABLE 2019/9/11 Moody's Investment Group Co Weaker operating Ltd and financial Qilu Transportation performance Industrials A3 NEG 2020/3/31 A3 STABLE 2019/11/1 **Development Group Co** Moody's Ltd Shandong Hi-Speed Industrials A3 NEG 2020/3/31 A3 STABLE 2019/9/26 Moody's Group Co Ltd Shenzhen Expressway Industrials Baa2 NEG 2020/3/31 Baa2 STABLE 2019/10/23 Moody's Downgrade Co Ltd Shenzhen International Industrials NEG Baa2 2020/3/31 STABLE 2019/3/13 Moody's Baa2 Holdings Ltd Stabilized credit China Greentown metrics given both Real Estate STABLE Ba3 2020/3/31 Ba3 Positive 2019/9/9 Moody's Holdings Ltd debt and revenue growth 361 Weak consumer Degrees Consumer NEG B+2020/3/31 BB-NEG 2019/3/19 S&P International Ltd Discretionary spending China Logistics Uncertainty over Property Holdings Co Industrials NEG B3 NEG 2019/9/23 Caa1 2020/3/31 Moody's debt refinancing Ltd Limited liquidity Maoye International Consumer B-STABLE 2020/3/31 В STABLE 2019/5/10 S&P cushion Holdings Ltd Discretionary Nan'an Chongqing Weakening credit Urban Construction & Chengtou BBB NEG 2020/4/1 BBB STABLE 2019/8/14 S&P profile of the Development Group Co Nan'an government Ltd China Grand Consumer Deterioration in NEG NEG Fitch Automotive Services B+BB-2020/4/1 2019/11/10 Discretionary liquidity Group Co Ltd

#### Table 2 : Credit rating changes of cross-border bond market (20200330-20200403)

Cross	<b>border</b>	Bonds V	Veekly R	eport

Agile Group Holdings Ltd	Real Estate	Ba2	NEG	2020/4/2	Ba2	STABLE	2019/9/27	Moody's	Weakened credit metrics
China FAW Group Co Ltd	Consumer Discretionary	А	NEG	2020/4/3	А	STABLE	2019/11/14	S&P	
Beijing Automotive Group Co Ltd BAIC Motor Corp Ltd	Consumer Discretionary	BBB+	Rating Watch Negative	2020/4/3	BBB+	NEG	2019/7/29	S&P	Challenging industry conditions
Zhejiang Geely Holding Group Co Ltd Geely Automobile Holdings Ltd	Consumer Discretionary	BBB-	Rating Watch Negative	2020/4/3	BBB-	STABLE	2019/9/18	S&P	and COVID-19 uncertainty
Guangzhou R&F Properties Co Ltd	Real Estate	Ba3	Rating Watch Negative	2020/4/3	Ba3	STABLE	2019/9/6	Moody's	High debt leverage and increased liquidity risk
R&F Properties HK Co Ltd	Real Estate	B1	Rating Watch Negative	2020/4/3	B1	STABLE	2019/4/4	Moody's	Weakened parental support and potential deterioration in standalone credit quality

Sources: Bloomberg, Wind, CCX research

## Risk Event: MIE Holdings warned of USD bond interest payment uncertainty, Luckin Coffee engaged in financial fraud

On April 1, MIE Holdings Corporation ("MIE Holdings" or the "Company") announced that the Company sustained intensified liquidity pressure given low prices of oil and gas and high borrowing costs. Therefore, the interest payment of the Company's USD248 million senior notes due 2022 was subject to uncertainties. As scheduled, the Company needs to pay interest of around USD17 million on April 12, 2020.

On April 2, Luckin Coffee has found that fabricated sales from 2019Q2 to 2019Q4 amounted to RMB2.2 billion. Luckin Coffee could potentially record a significant amount of cash outflow because of the penalties from the US Securities and Exchange Commission and lawsuits from investors. According to Bloomberg, as of April 3, Luckin Coffee has USD460 million outstanding convertible bond. This bond included a put option with an exercise date on January 15, 2023.

#### Panda Bond Market: Xiaomi and NDB issued 2 epidemic prevention and control debts

On April 3, Xiaomi Corporation ("Xiaomi") issued 2020 Private Placement Note (Series I) (epidemic prevention and control debt) in the interbank market, which is the first IT company to debut in the Panda Bond Market. Xiaomi raised RMB1 billion at a coupon rate of 2.78% with a tenor of 365 days. CCXI assigned the credit rating of AAA to the issuer. On the same day, New Development Bank ("NDB") 2020 Renminbi Bond (Series I) (Coronavirus Combating Bond) (Bond Connect) was also issued in the interbank market, raising RMB5 billion at a coupon rate of 2.43% with a tenor of 3 years.

As of April 3, there were 8 issuers that issued 12 Panda Bonds in 2020, with a total issuance volume of RMB19 billion and an average coupon of 2.91%. These bonds were mostly short/medium-term and were issued in the interbank market.

Issuer	Amount (RMB billion)	Coupon (%)	Issue date	Maturity	Tenor	Bond Type	Issue Market	Local Rating Agency
New Development Bank	5	2.43	2020/4/3	2023/4/3	3	International Institutional Bond	China Interbank Market	
Xiaomi Corporation	1	2.78	2020/4/3	2021/4/3	1	PPN	China Interbank Market	China Chengxin
Hengan International Group Company Limited	0.5	2.60	2020/3/19	2020/12/11	0.74	PPN	China Interbank Market	China Chengxin
Hengan International Group Company Limited	0.5	2.60	2020/3/19	2020/12/11	0.74	MTN	China Interbank Market	China Chengxin
Hengan International Group Company Limited	1	2.65	2020/3/16	2020/12/10	0.74	PPN	China Interbank Market	China Chengxin
China Gas Holdings Ltd.	1	3.38	2020/3/1 0	2025/3/1 0	5	MTN	China Interbank Market	Lianhe Ratings
BMW Finance N.V.	2	3.35	2020/3/4	2023/3/4	3	PPN	China Interbank Market	China Chengxin
BMW Finance N.V.	1.5	2.90	2020/3/4	2021/3/4	1	PPN	China Interbank Market	China Chengxin
Hengan International Group Company Limited	1	2.85	2020/2/2 8	2020/11/ 24	0.74	SCP	China Interbank Market	China Chengxin
Semiconductor Manufacturing International Corporation	1.5	2.40	2020/1/1 3	2020/5/2 8	0.37	SCP	China Interbank Market	China Chengxin
Yuexiu Transport Infrastructure Limited	1	3.47	2020/1/1 0	2023/1/1 0	3	MTN	China Interbank Market	China Chengxin
Daimler International Finance BV	3	3.50	2020/1/9	2022/1/9	2	PPN	China Interbank Market	

#### Table 3 : New issuance of Panda Bond in 2020 (20200101-20200403)

Sources: Bloomberg, CCX research

本文版权归中诚信国际信用评级有限公司、中国诚信(亚太)信用评级有限公司和/或其被许可人所有。本文件包含的所有信息受法律保护,未经中诚信国际事先书面许可,任何人不得复制、拷贝、重构、转让、传播、转售或进一步扩散,或为上述目的存储本文件包含的信息。

本文件中包含的信息由中诚信国际从其认为可靠、准确的渠道获得,因为可能存在人为或机械错误及其他因素影响,上述信息 以提供时现状为准。特别地,中诚信国际对于其准确性、及时性、完整性、针对任何商业目的的可行性及合适性不作任何明示或暗示 的陈述或担保。在任何情况下,中诚信国际不对任何人或任何实体就 a)中诚信国际或其董事、经理、雇员、代理人获取、收集、编 辑、分析、翻译、交流、发表、提交上述信息过程中可以控制或不能控制的错误、意外事件或其他情形引起的、或与上述错误、意外 事件或其他情形有关的部分或全部损失或损害,或 b)即使中诚信国际事先被通知该等损失的可能性,任何由使用或不能使用上述信 息引起的直接或间接损失承担任何责任。

本文件所包含信息组成部分中信用级别、财务报告分析观察(如有)应该而且只能解释为一种意见,而不能解释为事实陈述或购 买、出售、持有任何证券的建议。中诚信国际对上述信用级别、意见或信息的准确性、及时性、完整性、针对任何商业目的的可行性 及合适性不作任何明示或暗示的担保。信息中的评级及其他意见只能作为信息使用者投资决策时考虑的一个因素。相应地,投资者 购买、持有、出售证券时应该对每一只证券、每一个发行人、保证人、信用支持人作出,自己的研究和评估。

**巾诚信国际** CCXI

#### 中诚信国际信用评级有限责任公司

- 地址: 北京市东城区朝阳门内大街 南竹竿胡同 2 号银河 SOHO6 号楼 邮编: 100020
- 电话: (8610) 6642 8877
- 传真: (8610) 6642 6100
- 网址: http://www.ccxi.com.cn



中国诚信(亚太)信用评级有限公司

- 地址: 香港中环康乐广场1号 怡和大厦8楼805-808室
- 电话: (852) 2860 7111
- 传真: (852) 2868 0656
- 网址: http://www.ccxap.com

China Chengxin International Credit Rating Co., Ltd Address: Building 6, Galaxy SOHO, No.2 Nanzhugan hutong, Chaoyangmennei Avenue, Dongcheng district, Beijing, 100020 Tel: (8610) 6642 8877 Fax: (8610) 6642 6100 Website: http://www.ccxi.com.cn

China Chengxin (Asia Pacific) Credit Ratings Company Limited Address: Suites 805-808, Jardine House, 1 Connaught Place, Central, Hong Kong Tel: (852) 2860 7111 Fax: (852) 2868 0656 Website: http://www.ccxap.com