2019 Issue 16

Cross-border Bonds Weekly Report

CCXI & CCXAP

From April 29 to May 3

Likelihood of an interest rate cut decreased; the US Treasury yields rallied

Authors

CCXI Overseas Business Department

Mia Zhu 010-66428877-570

<u>llzhu@ccxi.com.cn</u>

Lina Wang 010-66428877-451

jlwang@ccxi.com.cn

CCXAP

Vincent Tong 852-28607121

vincent tong@ccxap.com

Jacky Lau 852-28607125

jacky lau@ccxap.com

Other

Rong Tian 852-28607119

rong tian@ccxap.com

Date: May 7, 2019

Headline: Likelihood of an interest rate cut decreased as the Fed announced a neutral financial policy

On May 1, the Federal Open Market Committee ("FOMC") decided to keep interest rates unchanged in an arrange between 2.25% and 2.5%, and at the same time cut the interest rate on excess reserves ("IOER") to 2.35% from 2.40%. The unchanged interest rate met the market expectations. However, Fed Chairmen Jerome Powell's did not signal a more dovish view as the market expected after the policy meeting, decreasing the likelihood of an interest rate cut in the year.

Exchange Rate: RMB exchange rate fluctuated slightly

During the week, the RMB exchange rate fluctuated slightly due to the Labor Day holiday. As of April 30, the intermediate price of the RMB exchange rate was 6.7286, down 21 basis points from last Friday. The offshore RMB exchange rate fluctuated with an upward trend, closing at 6.7343 on May 3. Additional attention should be paid to the policy stance of the Federal Reserve and the trend of Sino-US trade relations.

Interest Rate: 1D Shibor fell sharply, the US Treasury yields rallied

As overnight Shibor fell, money market liquidity was eased. During the week, overnight Shibor rose slightly and then fell sharply, closing at 1.7000 on April 29, down 96.1bp from last Friday. The Fed decided the interest rate remained unchanged, stating that the economy of the US continued on a healthy path, resulting in a rally of the US Treasury yields. As of May 3, the yields on 2-year, 5-year, 10-year and 30- year Treasury note traded at 2.33%, 2.33%, 2.54% and 2.93%, increasing by 5bp, 4bp, 3bp and 1bp over last week, respectively.

Chinese Offshore Bond Market

Primary Market: New issue volume fell as affected by China's Labor Day

There were only 2 new bonds issued last week, with a total volume of USD 253 million. The obligors included China International Capital Corp Hong Kong Ltd and China Huarong International Holdings Ltd.

Secondary market: Returns on investment grade bond and high-yield bond continued to increase

The returns on investment grade bond and high-yield bond index went up given a strong market sentiment. As of May 3, the YTD return on Chinese USD corporate bond index was 5.05%, increasing by 12bp over last week, of which investment grade bond index was 3.71% and high-yield bond index was 8.25%, increasing by 3bp and 32bp over last week, respectively.

Panda Bond Market: SMIC issued two new bonds

On April 29, Semiconductor Manufacturing International Corporation issued two SCPs consecutively on the same day in the Interbank Market valued at 0.5 billion RMB and 1 billion RMB, with coupon rates at 3.05% and 3.10% respectively. Duration of both bonds is 180 days (0.5 year). Funding were intended to supplement the working capital of its subsidiaries in Shanghai. China Chengxin International Co., Ltd assigned AAA to the issuer.

Headline: Likelihood of an interest rate cut decreased as Fed announced a neutral financial policy

On May 1, the Federal Open Market Committee ("FOMC") decided to keep interest rates unchanged in an arrange between 2.25% and 2.5%, and at the same time cut the interest rate on excess reserves ("IOER") to 2.35% from 2.40%. The unchanged interest rate met the market expectations. However, Fed Chairmen Jerome Powell's did not signal a more dovish view as the market expected after the policy meeting, decreasing the likelihood of an interest rate cut in the year.

"We do think our policy stance is appropriate right now. We don't see a strong case for moving in either direction," Powell said during a news conference after the central bank's policy meeting. He also said that the economic data of China and Europe Zone have certain improvements, reducing some overseas market risks. And the lower IOER is only a technology adjustment, which did not indicate any policy changes. He expected the below-target inflation was temporary and it would move back to the Fed's inflation target in the future. The Powell's saying of "transitory" factors undermining the current inflation weakened the market expectation of a rate cut in the year, and resulted in a drop in the US stock market.

Exchange Rate: RMB exchange rate fluctuated slightly

During the week, the RMB exchange rate fluctuated slightly due to the Labor Day holiday. As of April 30, the intermediate price of the RMB exchange rate was 6.7286, down 21 basis points from last Friday. The offshore RMB exchange rate was on the rise, closing at 6.7343 on May 3. Since March 2019, the RMB exchange rate had revealed a relatively stable trend. Strong U.S. dollar was still under expectation as the revival of recent economic data, while other major currencies were under collective pressure. The risk of RMB devaluation was relatively controllable as China's GDP growth in the first quarter beat market expectations. Additional attention should be paid to the policy stance of the Federal Reserve and the trend of Sino-US trade relations.

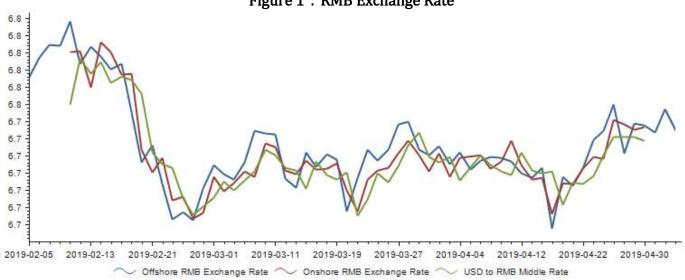


Figure 1: RMB Exchange Rate

Sources: Eastmoney, CCX research

Interest Rate: 1D Shibor declined, the US Treasury yields rallied

As overnight Shibor declined, money market liquidity was eased. During the week, overnight Shibor fluctuated on a downward path, closing at 1.7900 on May 5, down 28bp from last Sunday. 3M Shibor continued its steady upward trend, closing at 2.9350, up 2.6bp from last Sunday. Overnight Hibor remained fluctuating, closing at 1.4806 on May 3.

3.5 2.5 2.0 1.5 1.0 0.5 2019-02-05 2019-02-13 2019-02-21 2019-03-01 2019-03-11 2019-03-19 2019-03-27 2019-04-04 2019-04-12 2019-04-22 2019-04-29 Clibor 1D(%) CLIBOR 3M(%) HIBOR 1D(%) SHIBOR 1D(%) SHIBOR 3M(%)

Figure 2: Market Rate

Sources: Eastmoney, CCX research

The Fed decided the interest rate remained unchanged, stating that the economy of the US continued on a healthy path, job market remained strong, and inflation would move back to the targeted level of 2%. The Fed continued to project a patient approach to the interest rate adjustments amid global economic changes and moderate inflation level, in order to achieve its economic targets including job creation and inflation. As a result, the US Treasury yields rallied. As of May 3, the yields on 2-year, 5-year, 10-year and 30- year Treasury note traded at 2.33%, 2.33%, 2.54% and 2.93%, increasing by 5bp, 4bp, 3bp and 1bp over last week, respectively. The yield spread between 2-year and 10-year bond narrowed by 2bp to 21bp and the yield spread between 5-year and 30-year bond narrowed by 3bp to 60bp.

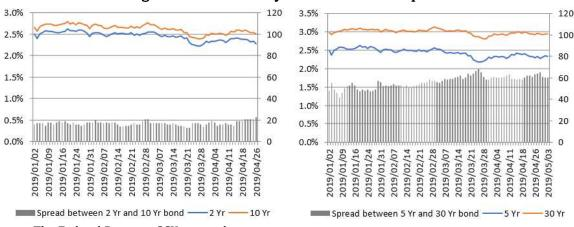


Figure 3: US Treasury Yields and Yields Spread

Sources: The Federal Reserve, CCX research

The credit spread of Barclays Asia USD high-yield bond narrowed. As of May 3, the credit spread of investment grade index reduced by 2.4bp to 128bp while the credit spread of high-yield index decreased by 9.5bp to 462bp.

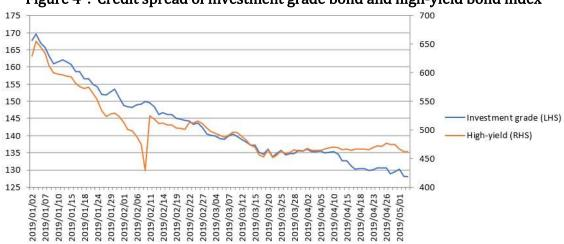


Figure 4: Credit spread of investment grade bond and high-yield bond index

Sources: Bloomberg, CCX research

Chinese Offshore Bond Market

Primary Market: New issue volume fell as affected by China's Labor Day

There were 2 new bonds issued last week, with a total volume of USD 253 million. The obligors included China International Capital Corp Hong Kong Ltd and China Huarong International Holdings Ltd, details are as follows:

Amount Pricing Coupon Obligor Currency Maturity **Tenor** Industry **Issuer Rating Issue Rating** date (million) (%)China International Capital Corp Hong USD 3 3.45 4/29/2020 363D Financials -/BBB/BBB+ -/-/-Kong Ltd 4/30/2019 China Huarong International Holdings Ltd USD 250 3ML+160 5/5/2020 364D Financials -/BBB+/-_/_/_

Table 1: New issuance of Chinese offshore bonds (20190429-20190503)

Sources: Bloomberg, CCX research

Last week, Ronshine China Holdings Ltd announced tap bond offering, details are as follows:

Table 2: Tap bond offering (20190429-20190503)

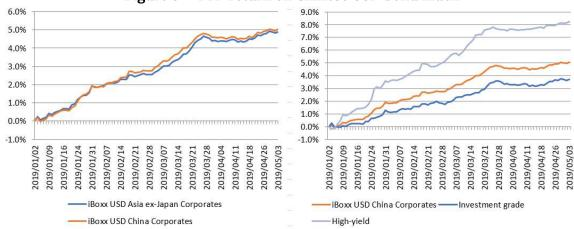
Pricing date	Obligor	Currency	Amount (million)	Coupon (%)	Maturity	Tenor	Industry	Issuer Rating	Issue Rating
4/29/2019 I	Ronshine China Holdings Ltd	USD	500 (reoffered 200)	10.5	3/1/2022	3	Real Estate	B1/B/B+	-/-/B+

Sources: Bloomberg, CCX research

Secondary market: Returns on investment grade bond and high-yield bond continued to increase

The returns on investment grade bond and high-yield bond index went up given a strong market sentiment. As of May 3, the YTD return on Chinese USD corporate bond index was 5.05%, increasing by 12bp over last week, of which investment grade bond index was 3.71% and high-yield bond index was 8.25%, increasing by 3bp and 32bp over last week, respectively.

Figure 5: YTD return on Chinese USD bond index



Sources: Bloomberg, CCX research

Panda Bond Market: SMIC issued two new bonds

As of May 3, the number of Panda Bonds issued in 2019 was 12, with 8 issuers, a total issuance scale of 18 billion Yuan, and an average coupon of 3.63%. Issued mostly in China's Interbank Market, tenor of these bonds varies, including three SCPs, four 3-year bonds, and five medium/long-term bonds.

On April 29, Semiconductor Manufacturing International Corporation (hereinafter referred to as "SMIC") issued two SCPs consecutively on the same day in the Interbank Market valued at 0.5 billion RMB and 1 billion RMB, with coupon rates at 3.05% and 3.10% respectively. Duration of both bonds is 180 days (0.5 year). Funding were intended to supplement the working capital of its subsidiaries in Shanghai. China Chengxin International Co., Ltd assigned AAA to the issuer, SMIC.

Table 3: New issuance of Panda Bond in 2019 (20190101-20190503)

Issuer	Amount	Coupon (%)	Issue date	Maturity	Tenor	Bond Type	Issue Market	Local Rating Agency
Semiconductor Manufacturing International Corp.	10	3.10	2019/4/29	2019/10/26	0.5	SCP	China Interbank Market	China Chengxin
Semiconductor Manufacturing International Corp.	5	3.05	2019/4/29	2019/10/26	0.5	SCP	China Interbank Market	China Chengxin
China Mengniu Dairy Co. Ltd	10	3.35	2019/4/19	2019/12/30	0.7	SCP	China Interbank Market	China Chengxin
GLP China Holdings Limited	33	4.35	2019/3/18	2028/3/18	9	Corporate Bond	Shenzhen Stock Exchange	Shanghai Brilliance
United Overseas Bank Ltd	20	3.49	2019/3/14	2022/3/14	3	Corporate Bond	China Interbank Market	China Chengxin
Bayerische Motoren Werke (BMW) Finance NV	30	4	2019/3/8	2022/3/8	3	MTN	China Interbank Market	China Chengxin
Semiconductor Manufacturing International Corp.	15	3.57	2019/3/4	2022/3/4	3	MTN	China Interbank Market	China Chengxin/China Bond Rating
New Development Bank	20	3	2019/2/26	2022/2/26	3	MTN	China Interbank Market	China Chengxin/Lianhe
New Development Bank	10	3.32	2019/2/26	2024/2/26	5	Corporate Bond	China Interbank Market	China Chengxin/Lianhe
China Everbright Water Ltd	7	3.89	2019/1/21	2024/1/21	5	MTN	Shanghai Stock Exchange	Shanghai Brilliance
Beijing Enterprises Water Group Ltd	10	3.95	2019/1/11	2026/1/11	7	Corporate Bond	China Interbank Market	Shanghai Brilliance /Dagong
Beijing Enterprises Water Group Ltd	10	4.49	2019/1/11	2029/1/11	10	MTN	China Interbank Market	Shanghai Brilliance /Dagong

Sources: Bloomberg, CCX research

The latest two issuances made it the fourth time SMIC raising funds from the Panda Bond Market historically, and the third time in 2019. SMIC's total issuance scale is 4.5 billion yuan, type of bond includes MTN and SCP. Funding were used to supplement its subsidiaries in Shanghai, Beijing, Tianjin, etc. Historical issuance record of SMIC is as follows:

Table 4: Historical issuance of SMIC in the Panda Bond market (20160601-20190503)

Issuer	Amount	Coupon (%)	Issue date	Maturity	Tenor	Bond Type	Issue Market	Local Rating Agency
Semiconductor Manufacturing International Corp.	10	3.10	2019/4/29	2019/10/26	0.5	SCP	China Interbank Market	China Chengxin
Semiconductor Manufacturing International Corp.	5	3.05	2019/4/29	2019/10/26	0.5	SCP	China Interbank Market	China Chengxin
Semiconductor Manufacturing International Corp.	15	3.57	2019/2/28	2022/3/4	3	MTN	China Interbank Market	China Chengxin
Semiconductor Manufacturing International Corp.	15	3.35	2016/6/1	2019/6/8	10	MTN	China Interbank Market	China Chengxin

Sources: Bloomberg, CCX research

本文版权归中诚信国际信用评级有限公司、中国诚信(亚太)信用评级有限公司和/或其被许可人所有。本文件包含的所有信息受法律保护,未经中诚信国际事先书面许可,任何人不得复制、拷贝、重构、转让、传播、转售或进一步扩散,或为上述目的存储本文件包含的信息。

本文件中包含的信息由中诚信国际从其认为可靠、准确的渠道获得,因为可能存在人为或机械错误及其他因素影响,上述信息以提供时现状为准。特别地,中诚信国际对于其准确性、及时性、完整性、针对任何商业目的的可行性及合适性不作任何明示或暗示的陈述或担保。在任何情况下,中诚信国际不对任何人或任何实体就 a) 中诚信国际或其董事、经理、雇员、代理人获取、收集、编辑、分析、翻译、交流、发表、提交上述信息过程中可以控制或不能控制的错误、意外事件或其他情形引起的、或与上述错误、意外事件或其他情形有关的部分或全部损失或损害,或 b) 即使中诚信国际事先被通知该等损失的可能性,任何由使用或不能使用上述信息引起的直接或间接损失承担任何责任。

本文件所包含信息组成部分中信用级别、财务报告分析观察(如有)应该而且只能解释为一种意见,而不能解释为事实陈述或购买、出售、持有任何证券的建议。中诚信国际对上述信用级别、意见或信息的准确性、及时性、完整性、针对任何商业目的的可行性及合适性不作任何明示或暗示的担保。信息中的评级及其他意见只能作为信息使用者投资决策时考虑的一个因素。相应地,投资者购买、持有、出售证券时应该对每一只证券、每一个发行人、保证人、信用支持人作出自己的研究和评估。



中诚信国际信用评级有限责任公司

地址: 北京市东城区朝阳门内大街 China Chengxin International Credit Rating Co., Ltd

Address: Building 6, Galaxy SOHO,

南竹竿胡同 2 号银河 SOHO6 号楼 No.2 Nanzhugan hutong, Chaoyangmennei Avenue,

邮编:100020 Dongcheng district, Beijing, 100020

电话: (8610) 66428877 Tel: (8610) 66428877 传真: (8610) 66426100

到: (8610) 66426100 Website: http://www.ccxi.com.cn

网址:

中誠信(亞太) CCX

http://www.ccxi.com.cn

中国诚信(亚太)信用评级有限公司

地址: 香港中环康乐广场 1 号 China Chengxin (Asia Pacific) Credit Ratings Company Limited

怡和大厦 8 楼 805-808 室 Address: Suites 805-808, Jardine House, 1 Connaught Place,

Central, Hong Kong

电话: (852) 2860 7111 Tel: (852) 2860 7111 传真: (852) 2868 0656 Fax: (852) 2868 0656

网址: http://www.ccxap.com Website: http://www.ccxap.com